



PARLIAMENTARY ASSOCIATIONS' ACTIVITIES AND EXPENDITURES FROM APRIL 1, 2017 TO MARCH 31, 2018

JOINT INTERPARLIAMENTARY COUNCIL REPORT

CO-CHAIRS:

Hon. Donald Neil Plett, Senator Bruce Stanton, M.P.

42nd PARLIAMENT, FIRST SESSION

September 2018

JOINT INTERPARLIAMENTARY COUNCIL

CO-CHAIRS

Hon. Donald Neil Plett, Senator Bruce Stanton, M.P.

MEMBERS

Hon. Dennis Dawson, Senator Hon. Marc Gold, Senator Rachel Blaney, M.P. John Brassard, M.P. Hon. Wayne Easter, P.C., M.P. Hon. Mark Holland P.C., M.P. Scott Simms, M.P. Linda Lapointe, M.P.

CLERK OF THE COUNCIL

Colette Labrecque-Riel

LIBRARY OF PARLIAMENT

Parliamentary Information and Research Services

Marcus Pistor, Senior Director

Table of Contents

| Section I: Introduction | 1 |
|--|----|
| Parliamentary Associations and Interparliamentary Groups | 2 |
| Joint Interparliamentary Council | 3 |
| Supporting Parliamentary Associations | 4 |
| Section II: 2017-2018 Activities and Expenditures – Overview | 5 |
| Section III: Activities and Expenditures by Parliamentary Association | 11 |
| Canada-Africa Parliamentary Association (CAAF) | 11 |
| Canada-Europe Parliamentary Association (CAEU) | 14 |
| Canadian Delegation to the OSCE Parliamentary Assembly (SECO) | 18 |
| Canadian Branch of the Assemblée parlementaire de la Francophonie (CAPF) | 21 |
| Canadian Branch of the Commonwealth Parliamentary Association (CCOM) | 25 |
| Canadian Group of the Inter-Parliamentary Union (UIPU) | 29 |
| Canadian NATO Parliamentary Association (CANA) | 32 |
| Canadian Section of ParlAmericas (CPAM) | 36 |
| Canada-China Legislative Association (CACN) | 39 |
| Canada-France Interparliamentary Association (CAFR) | 42 |
| Canada-Japan Inter-Parliamentary Group (CAJP) | 45 |
| Canada-United Kingdom Inter-Parliamentary Association (RUUK) | 48 |
| Canada-United States Inter-Parliamentary Group (CEUS) | 50 |

Section I: Introduction

The Parliament of Canada's international and interparliamentary relations are carried out, in part, through parliamentary associations.

As of March 31, 2018, there are 12 parliamentary associations that receive funding from the Parliament of Canada and fall under the administrative authority of the Joint Interparliamentary Council. Those associations also receive full administrative assistance from the International and Interparliamentary Affairs Directorate.

The purpose of this report is to provide an overview of the parliamentary associations that fall under the Council, as well as their activities and expenditures for the 2017-2018 fiscal year. This section of the report provides information about parliamentary associations, their governance and the support they receive. Section II provides a general overview of the associations' activities and expenditures for the 2017-2018 fiscal year whereas Section III provides information and data for each association for that same period.

We hope this report will provide helpful information on the activities of parliamentary associations and provide a better understanding of the work of parliamentarians at the international level. For any additional information about this report or parliamentary associations, please contact the Joint Interparliamentary Council, at JIC-CIM@parl.gc.ca.

September 2018 Page 1 / 54

Parliamentary Associations and Interparliamentary Groups

As mentioned on the previous page, <u>parliamentary associations</u>¹ receive funding from the Parliament of Canada, fall under the administrative authority of the Joint Interparliamentary Council and receive full administrative assistance from the International and Interparliamentary Affairs Directorate. Though their activities and objectives may be varied, the associations share similar characteristics:

- they promote the country's interests abroad on a continuing basis;
- they operate on multilateral and bilateral levels;
- they are composed of members of the Senate and of the House of Commons;
- they meet at annual general meetings where they elect their executive committees, as well as at other meetings to coordinate and direct activities with their bilateral counterparts or with the international secretariats of the multilateral organizations to which they belong.

As of March 31, 2018, there are 12 associations, plus the Canadian Delegation to the OSCE Parliamentary Assembly which falls under the Canada-Europe Parliamentary Association. These multilateral or bilateral associations, which can be found in **Table 1** on the next page, may be grouped in five regions: global, Europe, Americas, Asia-Pacific and Africa.

There are also four <u>interparliamentary groups</u>², which can also be found in **Table 1** on the next page, which have been recognized by the Parliament of Canada and which also help promote bilateral relations with the specific country to which they are related. These groups receive no funding from Parliament and minimal administrative assistance. This assistance is generally limited to administrative and procedural support for annual general meetings, maintaining the group's constitution and collecting related membership fees. The interparliamentary groups promote cooperation and understanding amongst nations and, like parliamentary associations, strengthen the relations between Canadian parliamentarians and their counterparts in other Parliaments. Membership fees from individual parliamentarians support the activities of these groups. Given the nature of these groups, this report does not provide information about their activities and expenditures.

In addition to the parliamentary associations and the four recognized interparliamentary groups, there are a number of other groups, often referred to as "friendship groups" that do not receive administrative or financial support from the Parliament of Canada. These groups are not required to register their activities or membership with the Council, but they are encouraged to advise the International and Interparliamentary Affairs Directorate in order to assist those who might wish to contact them. For more information about these groups, please consult the <u>unofficial list of other interparliamentary groups</u>.

September 2018 Page 2 / 54

¹Although the summary of information about the activities of the associations can be found in Section III of this report, a detailed description of the structure, activities and objectives of each association is available at http://www.parl.gc.ca/IIA/. ²For a detailed description of the structure, activities and objectives of each group, please visit the website at http://www.parl.gc.ca/IIA/.

TABLE 1 – LIST OF PARLIAMENTARY ASSOCIATIONS AND RECOGNIZED INTERPARLIAMENTARY GROUPS

| Parliamentary associations (12) | Region |
|---|--------------|
| Multilateral associations (7) | |
| Canada-Africa Parliamentary Association (CAAF) | Africa |
| Canada-Europe Parliamentary Association (CAEU) Canadian Delegation to the OSCE Parliamentary Assembly (SECO) | Europe |
| Canadian Branch of the Assemblée parlementaire de la Francophonie (CAPF) | Global |
| Canadian Branch of the Commonwealth Parliamentary Association (CCOM) | Global |
| Canadian Group of the Inter-Parliamentary Union (UIPU) | Global |
| Canadian NATO Parliamentary Association (CANA) | Global |
| Canadian Section of ParlAmericas (CPAM) | Americas |
| Bilateral associations (5) | |
| Canada-China Legislative Association (CACN) | Asia-Pacific |
| Canada-France Interparliamentary Association (CAFR) | Europe |
| Canada-Japan Inter-Parliamentary Group (CAJP) | Asia-Pacific |
| Canada-United Kingdom Inter-Parliamentary Association (RUUK) | Europe |
| Canada-United States Inter-Parliamentary Group (CEUS) | Americas |
| Interparliamentary groups (4) | |
| Canada-Germany Interparliamentary Group (CADE) | |
| Canada-Ireland Interparliamentary Group (CAIE) | |
| Canada-Israel Interparliamentary Group (CAIL) | |
| Canada-Italy Interparliamentary Group (CAIT) | |

Joint Interparliamentary Council

The <u>Joint Interparliamentary Council</u> (JIC), whose members are listed on the next page, is responsible for determining all budgetary and administrative matters relating to parliamentary associations. Specifically, the Council determines the level of funding to be distributed to each association within the limits of the total allotments approved by the Senate Standing Committee on Internal Economy, Budgets and Administration and the House of Commons Board of Internal Economy. In addition, the Council is also responsible for setting the overall general policy direction for parliamentary associations as well as for coordinating related activities and operating policies to ensure effective, efficient, consistent and coherent support for international and interparliamentary activities while also promoting the best interests of the Parliament of Canada in its relations with other Parliaments.

As part of its mandate, the JIC is empowered to review, every five years, Parliament's involvement with associations and recognized interparliamentary groups. In March 2016, it agreed to create a subcommittee to conduct this five-year review. The Subcommittee tabled its report, comprised of recommendations aimed at enhancing participation in Parliament's international work, with the Council at the end of March 2017 after hearing from 31 parliamentarians as well as senior officials of the Library of Parliament and the International and Interparliamentary Affairs Directorate. During this fiscal year, the JIC debated these recommendations at several of its meetings.

September 2018 Page **3 / 54**

Members of the Joint Interparliamentary Council (fiscal year 2017-2018)

| | Senate | House of Commons |
|------------|--|---|
| Co-Chairs: | Hon. Donald Neil Plett, Senator | Bruce Stanton, M.P. |
| Members: | Hon. Dennis Dawson, Senator Hon. Michael L. Macdonald | Rachel Blaney, M.P. John Brassard, M.P. Hon. Wayne Easter, P.C., M.P. Hon. Pablo Rodriguez, P.C., M.P. Scott Simms, M.P. Filomena Tassi, M.P. |

Supporting Parliamentary Associations

The <u>International and Interparliamentary Affairs Directorate</u> (IIAD), is a joint Senate-House of Commons directorate offering a single parliamentary team to coordinate the Parliament of Canada's international and interparliamentary relations and activities. The Parliamentary Associations staff are responsible for the ongoing administrative, logistical and procedural support for each association.

The Library of Parliament offers direct support through analysts who provide research and analysis services to associations. Finally, the Parliamentary Affairs Unit, Global Affairs Canada, is a close partner that provides support for official travel by parliamentarians, parliamentary associations and interparliamentary groups and friendship groups through documents, information sessions and coordination efforts with Canadian missions abroad.

September 2018 Page 4 / 54

Section II: 2017-2018 Activities and Expenditures – Overview

This section includes tables and figures that present and illustrate data related to the activities and expenditures of all parliamentary associations for the 2017-2018 fiscal year. It is important to distinguish between association activities and travel. While activities include travel, they also include executive committee meetings, general assemblies and hosting activities.

A number of parliamentary associations' activities are held outside Ottawa and abroad. The world map in **Figure 1** below shows the places to which the associations travelled to carry out activities from April 1, 2017 to March 31, 2018. During this period, associations conducted 86 travel activities. This is the highest number of travel activities held of the last five fiscal years.

FIGURE 1 – 2017-2018 PARLIAMENTARY ASSOCIATIONS TRAVEL ACTIVITIES



September 2018 Page **5 / 54**

Table 2 below provides an overview of the activities of parliamentary associations for the 2017-2018 fiscal year. For instance, in this fiscal year, 77 delegations including Senators and Members of the House of Commons travelled to 50 countries while the Parliament of Canada welcomed 53 delegations from abroad, both in and outside Ottawa. There was an increase of 6 visits abroad this fiscal year in comparison to the previous year.

TABLE 2 - 2017-2018 METRICS

| Outgoing delegations | 77 |
|--|-----|
| Incoming delegations (total) | 44 |
| Incoming delegations (outside Ottawa) | 9 |
| Senators who were members of parliamentary associations | 67 |
| Members of the House of Commons who were members of parliamentary associations | 193 |
| Annual general meetings | 15 |
| Executive committee meetings | 34 |
| Countries visited | 50 |

Table 3 provides data on the number of travel activities, participants in the travel activities as well as the average number of participants per travel activity. When comparing to the previous fiscal year, the number of travel activities and the average number of travelling participants per travel activity have increased this fiscal year.

TABLE 3 - PARTICIPATION IN PARLIAMENTARY ASSOCIATIONS TRAVEL ACTIVITIES OVER FIVE YEARS

| | 2013-2014 | 2014-2015 | 2015-2016 ^E | 2016-2017 | 2017-2018 |
|--|-----------|-----------|------------------------|-----------|-----------|
| Number of travel activities (total) | 68 | 82 | 58 | 83 | 86 |
| Number of travel activities (abroad) | 60 | 70 | 50 | 71 | 77 |
| Number of travel activities (outside of Ottawa) | 8 | 12 | 8 | 12 | 9 |
| Number of participants ¹ in travel activities | 377 | 447 | 291 | 349 | 430 |
| Senators | 101 | 120 | 111 | 87 | 103 |
| Members of the House of Commons | 190 | 240 | 126 | 186 | 234 |
| Employees | 86 | 87 | 54 | 76 | 93 |
| Average number of travelling participants per | | | | | |
| travel activity | 5.54 | 5.45 | 5.01 | 4.20 | 5.00 |

 $^{^{\}it E}$ Election year: the level of activity by associations is usually lower before and after an election day due to the election campaign and the time required for Parliament to resume

September 2018 Page **6 / 54**

¹The term participant refers to delegates (Senators and Members of the House of Commons) and employees who support delegates

Table 4 below shows a summary of the expenditures of all parliamentary associations for the past five years. For the 2017-2018 fiscal year, parliamentary associations had a budget of \$4,563,536 which reflects the 1 million dollars increase approved as part of the Main Estimates for the fiscal year. The contribution expenditures of \$1,394,338 show an increase over the previous fiscal year of 5%. This difference stems mostly from fluctuating exchange rates, since many invoices are received in foreign currency. The membership fees assessed to Canada for multilateral associations have generally remained the same as the previous fiscal year. Given the increase in available funding for this fiscal year, it was expected that expenditures would be considerably higher. Indeed, total expenditures for parliamentary associations increased by 28% in comparison to the previous fiscal year and amounted to 91% of the available funding resulting in a balance of \$424,095 at the end of the year.

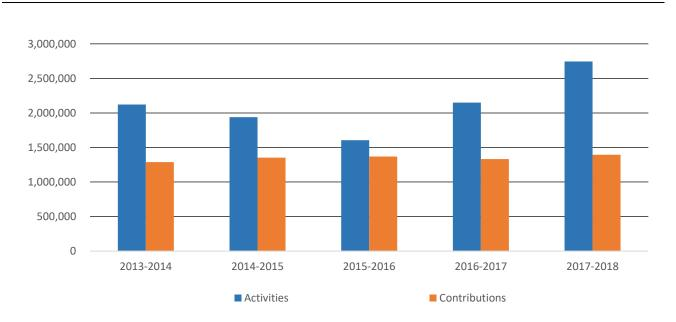
The graph in **Figure 2** below shows a comparison of the expenditures of associations for their activities and contributions over the past five years. As the graph indicates, expenditures for activities during the fiscal year 2017-2018 were indeed the highest of the last five fiscal years.

TABLE 4 - EXPENDITURES OF PARLIAMENTARY ASSOCIATIONS OVER FIVE YEARS

| | 2013-2014 | 2014-2015 | 2015-2016 ^E | 2016-2017 | 2017-2018 |
|----------------------------|-----------|-----------|------------------------|-----------|-----------|
| Main Estimates | 3,563,537 | 3,563,537 | 3,563,537 | 3,563,537 | 4,563,536 |
| Expenditures | | | | | |
| Activities | 2,120,997 | 1,938,538 | 1,604,628 | 2,149,491 | 2,745,103 |
| Contributions ¹ | 1,288,785 | 1,352,673 | 1,370,199 | 1,332,390 | 1,394,338 |
| Total expenditures | 3,409,783 | 3,291,211 | 2,974,827 | 3,481,881 | 4,139,441 |
| Budget balance | 153,754 | 272,326 | 588,710 | 81,656 | 424,095 |

Election year: the level of activity by associations is usually lower before and after an election day due to the election campaign and the time required for Parliament to resume

FIGURE 2 – EXPENDITURES FOR PARLIAMENTARY ASSOCIATIONS ACTIVITIES AND CONTRIBUTIONS OVER FIVE YEARS



September 2018 Page **7 / 54**

¹The membership fees assessed to Canada for multilateral associations in Canadian dollars

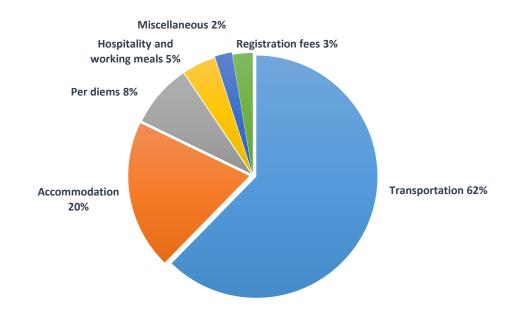
Table 5 below shows a summary of activity expenditures for all the associations with a breakdown by type of expenditure. For the 2017-2018 fiscal year, the cost of transportation remains the highest expense, representing 62% of the total expenditures of \$2,745,103. **Figure 3** provides a comparison of the size of various types of expenditures. **Table 6, Figure 4 (including contributions)** and **Figure 5 (excluding contributions)**, on the next pages, show the budgets, expenditures, as well as the percentage of expenditures of each association for the 2017-2018 fiscal year.

TABLE 5 – ACTIVITY EXPENDITURES OF PARLIAMENTARY ASSOCIATIONS OVER FIVE YEARS BY TYPE

| | 2013-2014 | 2014-2015 | 2015-2016 ^E | 2016-2017 | 2017-2018 |
|-------------------------------|-----------|-----------|------------------------|-----------|-----------|
| Transportation | 1,375,683 | 1,149,332 | 1,032,673 | 1,295,309 | 1,729,725 |
| Accommodation | 411,936 | 408,485 | 332,246 | 448,002 | 551,400 |
| Per diems | 153,662 | 161,419 | 122,117 | 186,016 | 232,779 |
| Hospitality and working meals | 113,259 | 145,106 | 85,856 | 143,401 | 124,048 |
| Miscellaneous | 39,177 | 47,694 | 19,294 | 48,959 | 63,592 |
| Registration fees | 54,280 | 53,102 | 46,817 | 57,479 | 74,293 |
| Sub-total | 2,147,997 | 1,965,138 | 1,639,003 | 2,179,166 | 2,775,838 |
| Revenues (membership fees) | (27,000) | (26,600) | (34,375) | (29,675) | (30,735) |
| Total | 2,120,997 | 1,938,538 | 1,604,628 | 2,149,491 | 2,745,103 |

^E Election year: the level of activity by associations is usually lower before and after an election day due to the election campaign and the time required for Parliament to resume

FIGURE 3 - PERCENTAGE OF 2017-2018 ACTIVITY EXPENDITURES BY TYPE



September 2018 Page 8 / 54

TABLE 6 – TOTAL EXPENDITURES FOR THE 2017-2018 FISCAL YEAR

| | Parliamentary Associations | Allocated | Expenses | | | |
|--------------------|---|---------------------|------------|---------------|-----------|--|
| | ramamentary Associations | Budget - Activities | Activities | Contributions | Total | |
| CAAF | Canada-Africa Parliamentary Association | 275,000 | 266,767 | | 266,767 | |
| CAEU | Canada-Europe Parliamentary Association | 350,000 | 344,018 | | 344,018 | |
| SECO | Canadian Delegation to the OSCE Parliamentary Assembly | 250,000 | 193,658 | 269,893 | 463,551 | |
| CAPF | Canadian Branch of the Assemblée parlementaire de la Francophonie | 200,000 | 172,402 | 147,899 | 320,300 | |
| ссом | Canadian Branch of the Commonwealth Parliamentary Association | 225,000 | 194,299 | 167,726 | 362,025 | |
| UIPU | Canadian Group of the Inter- Parliamentary Union | 258,000 | 224,417 | 419,526 | 643,944 | |
| CANA | Canadian NATO Parliamentary Association | 355,000 | 340,965 | 370,404 | 711,369 | |
| СРАМ | Canadian Section of ParlAmericas | 245,000 | 227,007 | 18,891 | 245,898 | |
| CACN | Canada-China Legislative Association | 235,000 | 207,090 | | 207,090 | |
| CAFR | Canada-France Interparliamentary Group | 95,000 | 79,519 | | 79,519 | |
| CAJP | Canada-Japan Inter-Parliamentary Group | 215,000 | 140,366 | | 140,366 | |
| RUUK | Canada-United Kingdom Inter- Parliamentary Association | 90,000 | 52,522 | | 52,522 | |
| CEUS | Canada-United States Inter- Parliamentary Group | 417,000 | 301,261 | | 301,261 | |
| ICCI | Joint Interparliamentary Council (Operating Expenses) | 1,000 | 811 | | 811 | |
| Total ¹ | | 3,211,000 | 2,745,103 | 1,394,338 | 4,139,441 | |

¹Differences in totals are due to rounding

September 2018 Page **9 / 54**

FIGURE 4 – PERCENTAGE OF TOTAL EXPENDITURES BY PARLIAMENTARY ASSOCIATION FOR THE 2017-2018 FISCAL YEAR (INCLUDING CONTRIBUTIONS)

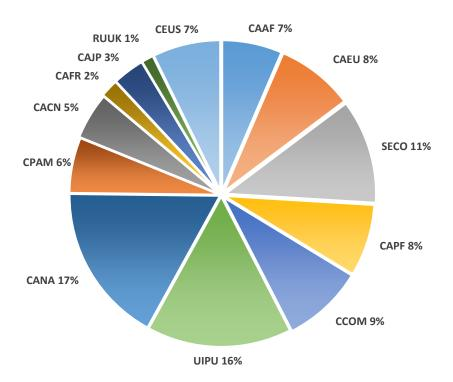
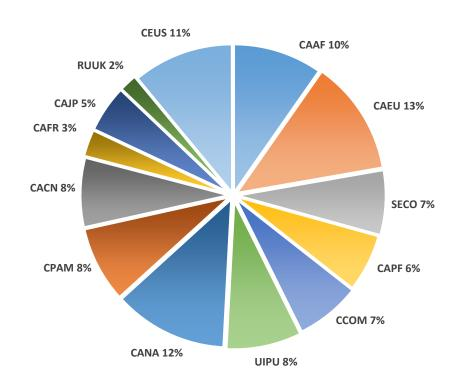


FIGURE 5 – PERCENTAGE OF TOTAL EXPENDITURES BY PARLIAMENTARY ASSOCIATION FOR THE 2017-2018 FISCAL YEAR (EXCLUDING CONTRIBUTIONS)



September 2018 Page **10 / 54**

Section III: Activities and Expenditures by Parliamentary Association



Canada-Africa Parliamentary Association (CAAF)

Objectives

The purpose of the Canada-Africa Parliamentary Association (CAAF) is to encourage exchanges between African and Canadian parliamentarians, to enhance Canadian parliamentarians' understanding of important issues and serious challenges facing the African continent, to propose initiatives to increase the understanding of bilateral and multilateral issues, and to foster cooperation in all areas of undertaking.

Members of the Executive Committee (fiscal year 2017-2018)

| | Senate | House of Commons |
|--------------|-----------------------------|-------------------------|
| Co-Chairs: | Raynell Andreychuk | Robert Oliphant |
| Vice-Chairs: | Wanda Elaine Thomas Bernard | Harold Albrecht |
| | Jim Munson | Chandra Arya |
| | | Terry Duguid |
| | | Mona Fortier |
| | | Gord Johns |
| | | Robert-Falcon Ouellette |
| Directors: | René Cormier | Michael Cooper |
| | Tobias C. Enverga Jr. | Greg Fergus |
| | | Cheryl Gallant |
| | | Yasmin Ratansi |

September 2018 Page **11 / 54**

2017-2018 Activities and Expenditures

The Canada-Africa Parliamentary Association (CAAF) completed bilateral visits to four countries during this fiscal year: Ghana and The Gambia in August and September 2017; Sudan in January 2018; and Kenya in March 2018. The objectives of these missions were to engage with parliamentarians and stakeholders on issues related to human rights, democracy, governance, regional security, and the rule of law, and to receive an update on the current political, economic, social, and humanitarian situation in these countries. In Ghana and The Gambia, the delegation met with a number of parliamentarians, including the Speakers of both Parliaments. It also met with the President of Ghana and the Vice President of The Gambia, along with several senior government Ministers and officials, human rights advocates, and journalists in both countries. In Sudan, the delegation met with the Speakers of both Houses, parliamentarians, state-level officials, and members of civil society and the diplomatic community. In Kenya, the delegation met with parliamentarians, government officials, and representatives from the business community and civil society, including those interested in human rights and the situation of refugees. These bilateral visits provided opportunities to Canadian parliamentarians to not only gain a deeper understanding of those regions but also to exchange with their African counterparts on issues of common interest.

| Activities | Participants | Transportation | Accommodation | Per Diems | Hospitality and Working Meals | Miscellaneous | Registration Fees | Total |
|---|--------------|----------------|---------------|-----------|----------------------------------|---------------|-------------------|---------|
| 2017.03.27 - Bilateral Visits – Harare, Zimbabwe and Gaborone, Botswana ¹ | | 1,608 | | | | 403 | | 2,011 |
| 2017.08.27 - Bilateral Visits – Accra, Ghana and Banjul, The Gambia | 8 | 105,523 | 12,280 | 3,002 | 1,902 | 2,015 | | 124,722 |
| 2018.01.15 - Fact-finding Mission Khartoum and El Fasher, Sudan | 3 | 18,841 | 1,500 | 870 | | 667 | | 21,878 |
| 2018.03.11 - Bilateral Visit Nairobi, Kenya | 10 | 87,962 | 15,268 | 5,144 | 7,378 | 2,129 | | 117,881 |
| Executive Meetings, Annual General Meetings and General Operating | | | | | | | | |
| Expenses | | 401 | | | 1,465 | 464 | | 2,331 |
| Sub-total | | 214,336 | 29,048 | 9,016 | 10,745 | 5,678 | 0 | 268,823 |
| Revenue (membership fees) | | | | | | (2,056) | | (2,056) |
| Total ² | | 214,336 | 29,048 | 9,016 | 10,745 | 3,622 | 0 | 266,767 |

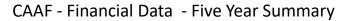
¹Expenditures incurred in 2017-2018 for activities held in 2016-2017

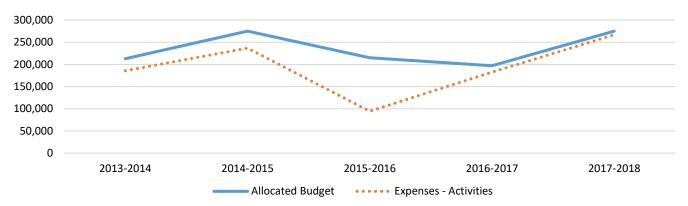
A Five Year Summary

| Fiscal Voca | No. of Members | No. of Activities | Allocated Budget | Ехр | enses | |
|-------------|----------------|-------------------|---|------------------|------------|---------------|
| Fiscal Year | No. of Members | No. of Activities | No. of Members No. of Activities Allocated Budget | Allocated Budget | Activities | Contributions |
| 2013-2014 | 68 | 14 | 212,778 | 185,698 | | |
| 2014-2015 | 55 | 13 | 275,000 | 236,632 | | |
| 2015-2016 | 87 | 6 | 215,000 | 94,500 | N/A | |
| 2016-2017 | 72 | 8 | 197,000 | 182,677 | | |
| 2017-2018 | 82 | 10 | 275,000 | 266,767 | | |

September 2018 Page **12** / **54**

²Differences in totals are due to rounding





September 2018 Page **13 / 54**



Canada-Europe Parliamentary Association (CAEU)

Objectives

The aim of the Canada-Europe Parliamentary Association (CAEU) is to provide a structured forum for the exchange of information and ideas between Canadian parliamentarians and parliamentarians from the European Parliament, the Parliamentary Assembly of the Council of Europe, the Western European Union Assembly, similar European parliamentary organizations such as the Parliamentary Assembly of the OSCE and the Conference of Parliamentarians of the Arctic Region. The Association also seeks to build closer relations between the Parliament of Canada and the individual Parliaments of all countries of Europe.

Members of the Executive Committee (fiscal year 2017-2018)

| | Senate | House of Commons |
|------------------|--------------------|-------------------|
| President: | | Scott Simms |
| /ice-Presidents: | Percy E. Downe | John Oliver |
| Members: | Douglas John Black | Dean Allison |
| | Ghislain Maltais | William Amos |
| | David Mark Wells | Luc Berthold |
| | | Don Davies |
| | | Hedy Fry |
| | | Francesco Sorbara |
| | | David Tilson |
| | | Nick Whalen |

September 2018 Page **14 / 54**

2017-2018 Activities and Expenditures

During this fiscal year, delegations from the Canada-Europe Parliamentary Association (CAEU) participated in three sessions of the Parliamentary Assembly of the Council of Europe (PACE), in Strasbourg, France. These missions allowed delegates to intervene at the Plenary Sessions and in Committees on a number of topics of interest to Canada and to hold several bilateral meetings with delegations from European countries to discuss a number of bilateral issues. Immediately after the April session of PACE, the delegation travelled to Estonia and, prior to its Fall session in October, travelled to Bulgaria, as these countries would assume the next presidency of the Council of the European Union. The discussions held during these visits included matters pertaining to Estonia's and Bulgaria's priorities for their upcoming presidency and other important issues related to Canada-EU, -Estonia and -Bulgaria relations. Before attending the June PACE session, a CAEU delegation travelled to Brussels and participated in the 38th Interparliamentary Meeting (IPM) with the European Parliament Delegation for relations with Canada. As part of this meeting, delegates discussed amongst other topics, counter-terrorism initiatives, refugee and energy policies, and climate change.

During this fiscal year, CAEU also maintained its ongoing participation at the Standing Committee of Parliamentarians of the Arctic Region and sent delegations to two meetings, in Kangerlussuag and Sisimiut, Greenland in May 2017, and, in Reykjavik, Iceland in October 2017. Finally, in March 2018, a CAEU delegation travelled to Ireland with members of the Canada-Ireland Interparliamentary Group and joined the Canada-United Kingdom Parliamentary Association in Northern Ireland to continue fostering bilateral relations with those countries.

| Activities | Participants | Transportation | Accommodation | Per Diems | Hospitality and Working Meals | Miscellaneous | Registration Fees | Total |
|--|--------------|----------------|---------------|-----------|----------------------------------|---------------|-------------------|--------|
| 2017.04.19 - Parliamentary Mission to the country that will hold the next rotating | | | | | | | | |
| Presidency of the Council of the European | | | | | | | | |
| Union and Second Part of the 2017 Session | | | | | | | | |
| of the PACE Tallinn, Estonia and | | | | | | | | |
| Strasbourg, France ¹ | 8 | 20,917 | 25,109 | 12,860 | 1,131 | 515 | | 60,533 |
| 2017.05.15 - Meeting of the Standing | | | | | | | | |
| Committee of Parliamentarians of the Artic | | | | | | | | |
| Region Kangerlussuaq and Sisimiut, | _ | 0.050 | 4.252 | 4 724 | | | | 45.025 |
| Greenland, Denmark 2017.06.21 - 38 th Interparliamentary | 3 | 9,858 | 4,353 | 1,724 | | | | 15,935 |
| Meeting with European Parliament's | | | | | | | | |
| Delegation responsible for the Relations with | | | | | | | | |
| Canada and Third Part of the 2017 Session of | | | | | | | | |
| the PACE Brussels, Belgium and | | | | | | | | |
| Strasbourg, France | 8 | 57,595 | 21,562 | 10,103 | 978 | 359 | | 90,597 |

September 2018 Page **15 / 54**

| Activities | Participants | Transportation | Accommodation | Per Diems | Hospitality and Working Meals | Miscellaneous | Registration Fees | Total |
|--|--------------|----------------|---------------|-----------|----------------------------------|---------------|-------------------|---------|
| 2017.10.04 - Parliamentary Mission to the country that will next hold the rotating Presidency of the Council of the European Union and Fourth Part of the 2017 Session of the PACE Sofia, Bulgaria and | | | | | | | | |
| Strasbourg, France | 8 | 54,885 | 16,525 | 8,246 | 951 | 970 | | 81,577 |
| 2017.10.12 - Meeting of the Standing Committee of Parliamentarians of the Arctic Region Reykjavik, Iceland | 2 | 6,955 | 2,404 | 1,720 | | | | 11,079 |
| 2018.03.04 - Parliamentary Mission Dublin and Cork, Ireland and Belfast, Northern Ireland, United Kingdom | 8 | 15,093 | 12,662 | 7,327 | | 531 | | 35,613 |
| 2018.04.16 - Parliamentary Mission to the country that will next hold the rotating Presidency of the Council of the European Union and Second Part of the 2018 Session of the PACE Vienna, Austria and Strasbourg, France ² | | 48,137 | | | | | | 48,137 |
| Executive Meetings, Annual General Meetings and General Operating Expenses | | 163 | | | 3,354 | 380 | | 3,897 |
| Sub-total | | 213,603 | 82,615 | 41,980 | 6,414 | 2,755 | 0 | 347,368 |
| Revenue (membership fees) ³ | | | | | | (3,350) | | (3,350) |
| Total ⁴ | | 213,603 | 82,615 | 41,980 | 6,414 | (595) | 0 | 344,018 |

¹Expenditures incurred in 2016-2017 for activities held in 2017-2018

A Five Year Summary

| Fiscal Year | No. of | | | Expenses | |
|-------------|----------------------|-------------------|------------------|------------|---------------|
| riscai fear | Members ¹ | No. of Activities | Allocated Budget | Activities | Contributions |
| 2013-2014 | 119 | 14 | 308,853 | 308,584 | |
| 2014-2015 | 112 | 13 | 269,250 | 262,257 | |
| 2015-2016 | 100 | 7 | 250,000 | 192,118 | N/A |
| 2016-2017 | 122 | 13 | 250,000 | 244,000 | |
| 2017-2018 | 134 | 14 | 350,000 | 344,018 | |

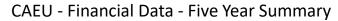
¹Number of Members for CAEU and SECO

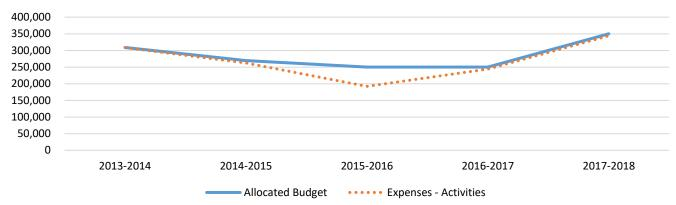
September 2018 Page **16 / 54**

²Expenditures incurred in 2017-2018 for activities held in 2018-2019

³Membership fees for CAEU and SECO

⁴Differences in totals are due to rounding





September 2018 Page **17 / 54**



Canadian Delegation to the OSCE Parliamentary Assembly (SECO)

Objectives

The Canadian Delegation to the OSCE Parliamentary Assembly (SECO) exists within the rubric of the Canada-Europe Parliamentary Association, sharing the same membership and addressing the same objective of providing a forum for the exchange of information and ideas between Canadian parliamentarians and the OSCE Parliamentary Assembly (OSCE PA), as well as providing opportunities to identify mutual goals and issues of common concern, and striving for their attainment and solution. The primary purpose of the OSCE PA, the parliamentary arm of the OSCE, is to facilitate interparliamentary dialogue and to issue recommendations to the OSCE concerning its three dimensions of action: the politico-military dimension, the economic and environmental dimension, and the human dimension.

Director of the Canadian Delegation to the OSCE Parliamentary Assembly (fiscal year 2017-2018)

| | Senate | House of Commons |
|----------|--------|------------------|
| Director | | Hedy Fry |

September 2018 Page **18 / 54**

2017-2018 Activities and Expenditures

The Canadian Delegation to the OSCE Parliamentary Assembly (SECO) participated in four main activities during this fiscal year. SECO delegations attended the three regular meetings of the OSCE Parliamentary Assembly in order to foster relationships with parliamentarians from member countries and ensuring that Canadian perspectives are represented in this forum: the Annual Session, on the theme of "Enhancing mutual trust and co-operation for peace and prosperity in the OSCE region", which was held in Belarus, in July 2017; the Autumn Meeting in Andorra, in October of the same year; and, the Winter Meeting in Vienna, in February 2018. These meetings gave member countries the opportunity to discuss political, economic and humanitarian issues and to adopt reports and resolutions on these matters. In addition to the three regular meetings of the OSCE Parliamentary Assembly, the Canadian delegate currently holding the position of Special Representative on Gender Issues of the OSCE Parliamentary Assembly attended a conference in Austria, in June 2017, where she was invited to speak on gender equity.

| Activities | Participants | Transportation | Accommodation | Per Diems | Hospitality and Working Meals | Miscellaneous | Registration Fees | Total |
|---|--------------|----------------|---------------|-----------|----------------------------------|---------------|-------------------|---------|
| 2017.06.12 - 2 nd OSCE Gender Equality | | | | | | | | 0.770 |
| Review Conference Vienna, Austria | 1 | 8,163 | 421 | 195 | | | | 8,779 |
| 2017.07.05 - 26 th Annual Session | | | | | | | | |
| Minsk, Belarus | 11 | 54,825 | 12,637 | 7,120 | 397 | 81 | | 75,060 |
| 2017.10.03 - 16 th Autumn Session | | | | | | | | |
| Andorra la Vella, Principality of | | | | | | | | |
| Andorra | 7 | 39,090 | 3,105 | 3,324 | | 134 | | 45,653 |
| 2018.02.22 - 17 th Winter Session | | | | | | | | |
| Vienna, Austria | 9 | 49,138 | 9,595 | 3,831 | 1,243 | 5 | | 63,813 |
| Executive Meetings, Annual General | | | | | | | | |
| Meetings and General Operating | | | | | | | | |
| Expenses | | | | | 353 | | | 353 |
| Total ¹ | | 151,216 | 25,758 | 14,470 | 1,993 | 220 | 0 | 193,658 |

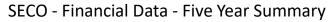
¹Differences in totals are due to rounding

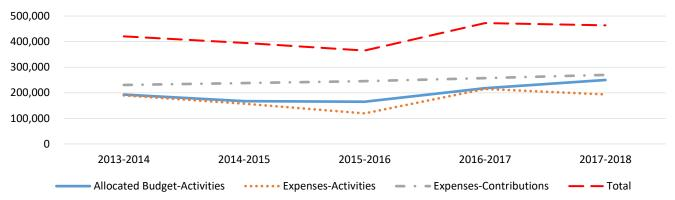
A Five Year Summary

| | 1111011 / | | | | | | | | |
|--------------------|----------------------|------------|------------------|------------|---------------|---------|--|--|--|
| Fiscal Year No. of | | No. of | Allocated Budget | Expenses | | | | | |
| Fiscal Year | Members ¹ | Activities | - Activities | Activities | Contributions | Total | | | |
| 2013-2014 | 119 | 3 | 193,053 | 189,985 | 230,509 | 420,494 | | | |
| 2014-2015 | 112 | 6 | 167,500 | 157,258 | 237,649 | 394,907 | | | |
| 2015-2016 | 147 | 2 | 165,000 | 119,395 | 245,630 | 365,025 | | | |
| 2016-2017 | 122 | 5 | 218,000 | 214,826 | 257,558 | 472,384 | | | |
| 2017-2018 | 134 | 6 | 250,000 | 193,658 | 269,893 | 463,551 | | | |

¹ Number of Members of CAEU and SECO

September 2018 Page **19 / 54**





September 2018 Page **20 / 54**



Canadian Branch of the Assemblée parlementaire de la Francophonie (CAPF)

Objectives

The Parliament of Canada is a founding member and plays an important role within the *Assemblée* parlementaire de la Francophonie (APF). The objectives of the Canadian Branch of the *Assemblée parlementaire* de la Francophonie (CAPF) are: to encourage initiatives which promote the spread of the French language; to encourage the study of cultural, economic and social matters of common interest in order to bring about close cooperation among parliamentarians who are members of the APF and to help establish genuine intercultural dialogue; and, to encourage activities and events likely to lead to exchanges among federal and provincial parliamentarians and their counterparts in other French-speaking countries.

Members of the Executive Committee (fiscal year 2017-2018)

| | Senate | House of Commons |
|------------------|---------------|------------------------------|
| President: | | Darrell Samson |
| Vice-Presidents: | Thanh Hai Ngo | Paul Lefebvre |
| Members: | Dennis Dawson | Robert Aubin |
| | Éric Forest | Sylvie Boucher |
| | | Francis Drouin Joël Godin |

September 2018 Page **21 / 54**

2017-2018 Activities and Expenditures

The Canadian Branch of the *Assemblée parlementaire de la Francophonie* (CAPF) participated in eight international and national activities in this fiscal year. In July, a CAPF delegation attended the Bureau Meeting and the 43rd Ordinary Session of the APF in Luxemburg. This session brought together some 400 participants from approximately 50 branches to discuss and debate various matters related to la Francophonie. The 43rd annual Session also marked the 50th anniversary of the APF. A delegation also attended, in August, the 33nd Session of the APF's Regional Assembly of the Americas, held in New-Brunswick, Canada. This regional forum offered an opportunity for participants to discuss various matters related to la Francophonie in the Americas.

Members of CAPF have official roles in the APF's institutional bodies and, in this fiscal year, continued their ongoing participation in the various committees and networks. First, in April 2017, CAPF took part in the meeting of the Political Commission in Addis Ababa, Ethiopia and in May attended the meeting of the Education, Communications and Cultural Affairs Commission in Cotonou, Benin. Later in November, it took part in the meeting of the Parliamentary Network fighting against HIV/AIDS, Tuberculosis and Malaria in Rabat, Morocco. In February 2018, CAPF attended another Bureau Meeting in Paris, France. Finally, in March of that year, delegations participated in the Africa mission of the Youth Parliamentarians Network of APF in Dakar, Senegal and Antananarivo, Madagascar and a meeting of the Parliamentary Affairs Committee in Brussels, Belgium. CAPF welcomed the Intersessional Meeting of the APF's Network of Women Parliamentarians in Ottawa in March 2018. Finally, it took part in the 70th Conference of the Canadian Association of French Language Education in Calgary, Canada in September 2017.

| Activities | Participants | Transportation | Accommodation | Per Diems | Hospitality and Working Meals | Miscellaneous | Registration Fees | Total |
|--|--------------|----------------|---------------|-----------|----------------------------------|---------------|-------------------|---------|
| 2017.04.09 - Meeting of the APF | | | | | | | | |
| Political Committee Addis Ababa, | 2 | 74 | 1 021 | cco | | 10 | | 1 700 |
| Ethiopia ¹ | 2 | 74 | 1,031 | 660 | | 18 | | 1,783 |
| 2017.05.03 - Meeting of the APF Education, Communication and | | | | | | | | |
| Cultural Affairs Committee | | | | | | | | |
| Cotonou, Benin | 2 | 12,679 | 1,487 | 646 | | 284 | | 15,096 |
| 2017.07.07 - Bureau Meeting and | | | | | | | | |
| 43 rd Annual Session of the APF | | | | | | | | |
| Luxembourg, Luxembourg | 10 | 37,191 | 18,458 | 5,755 | 151 | 246 | | 61,800 |
| 2017.07.30 - 33 rd Regional | | | | | | | | |
| Assembly and Conference of Branch | | | | | | | | |
| Chairs of the America Region | | | | | | | | |
| Fredericton, Bouctouche and the | | | | | | | | |
| Acadian Peninsula, New Brunswick, Canada | _ | 4 207 | 020 | 240 | | | 600 | 2 4 4 5 |
| 2017.09.28 - 70 th Conference of the | 3 | 1,287 | 939 | 319 | | | 600 | 3,145 |
| "Association canadienne | | | | | | | | |
| | | | | | | | | |
| d'éducation de langue française" | 1 | 1 164 | 201 | 100 | | | | 1 740 |
| (ACELF) Calgary, Alberta, Canada | 1 | 1,164 | 391 | 185 | | | | 1,740 |

September 2018 Page **22 / 54**

| Activities | Participants | Transportation | Accommodation | Per Diems | Hospitality and Working Meals | Miscellaneous | Registration Fees | Total |
|--|--------------|----------------|---------------|-----------|----------------------------------|---------------|-------------------|---------|
| 2017.11.21 - Meeting of the Parliamentary Network on | | | | | | | | |
| HIV/AIDS, Tuberculosis and Malaria Rabat, Morocco | 1 | 7,952 | 1,447 | 556 | | 195 | | 10,151 |
| 2018.01.31 - Bureau Meeting of the APF Paris, France | 3 | 8,653 | 3,681 | 2,044 | | 479 | | 14,856 |
| 2018.03.05 - Young Parliamentarians Network of the APF Dakar, Senegal and | | | | | | | | |
| Antananarivo, Madagascar | 1 | 7,442 | | 446 | | 1,234 | | 9,122 |
| 2018.03.19 - Meeting of the APF Political Committee Yerevan, | | 40.205 | 4 775 | 4 477 | | 400 | | 22 726 |
| Armenia 2018.03.19 - Meeting of the APF Network of Women Parliamentarian Ottawa, Ontario, | 2 | 19,296 | 1,775 | 1,477 | | 188 | | 22,736 |
| Canada | | | | | 2,593 | | | 2,593 |
| 2018.03.20 - Meeting of the APF Parliamentary Affairs Committee Brussels, Belgium | 1 | 3,999 | 901 | 767 | | 313 | | 5,981 |
| 2018.03.20 - Ceremony of the "Ordre de la Pléiade" Ottawa, | 1 | 3,333 | 901 | 707 | | 313 | | 3,361 |
| Ontario, Canada | | 536 | | | 5,619 | 1,457 | | 7,611 |
| 2018.04.20 - Meeting of the APF Education, Communication and Cultural Affairs Committee | | | | | | | | |
| Abidjan, Côte d'Ivoire ² | | 6,441 | | | | | | 6,441 |
| 2018.05.02 - Meeting of the APF Cooperation and Development Committee Rome, Italy ² | | 5,491 | | | | | | 5,491 |
| Executive Meetings, Annual General Meetings and General Operating | | | | | | | | - |
| Expenses | | 213 | | | 4,147 | 771 | | 5,131 |
| Sub-total Sub-total | | 112,418 | 30,110 | 12,855 | 12,510 | 5,185 | 600 | 173,677 |
| Revenue (membership fees) | | | | | | (1,275) | | (1,275) |
| Total ³ | | 112,418 | 30,110 | 12,855 | 12,510 | 3,910 | 600 | 172,402 |

¹Expenditures incurred in 2016-2017 for activities held in 2017-2018

September 2018 Page **23 / 54**

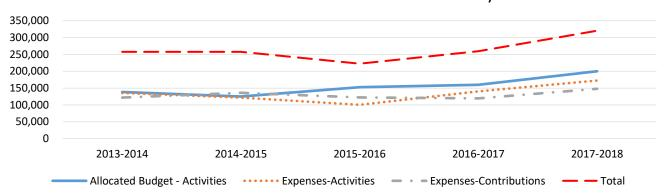
²Expenditures incurred in 2017-2018 for activities held in 2018-2019

³Differences in totals are due to rounding

A Five Year Summary

| | No. of | No. of | Allocated | | Expenses | |
|-------------|---------|------------|------------------------|------------|---------------|---------|
| Fiscal Year | Members | Activities | Budget - Activities | Activities | Contributions | Total |
| 2013-2014 | 55 | 12 | 138,559 | 135,630 | 121,949 | 257,579 |
| 2014-2015 | 40 | 18 | 125,000 | 121,786 | 135,885 | 257,671 |
| 2015-2016 | 41 | 8 | 152,860 | 100,387 | 122,075 | 222,462 |
| 2016-2017 | 44 | 20 | 160,000 | 140,145 | 119,495 | 259,640 |
| 2017-2018 | 51 | 24 | 200,000 | 172,402 | 147,899 | 320,300 |

CAPF - Financial Data - Five Year Summary



September 2018 Page **24 / 54**

Canadian Branch of the Commonwealth Parliamentary Association (CCOM)



Objectives

The Canadian Branch of the Commonwealth Parliamentary Association (CCOM) provides the primary means for the Parliament of Canada to hold regular consultation with members of the Commonwealth Parliaments. As the parliamentary wing of the Commonwealth, the Commonwealth Parliamentary Association seeks to foster the study of and respect for parliamentary institutions. It pursues these objectives by means of annual Commonwealth parliamentary conferences and regional conferences; the interchange of delegations; seminars; and publications, notably *The Parliamentarian*; and through the work of the Parliamentary Information and Reference Centre in London, United Kingdom.

Members of the Executive Committee (fiscal year 2017-2018)

| | Senate | House of Commons |
|------------------|--------------------|------------------|
| President: | | Yasmin Ratansi |
| Vice-Presidents: | Elizabeth Hubley | Irene Mathyssen |
| Members: | Raynell Andreychuk | Candice Bergen |
| | Tony Dean | Daniel Blaikie |
| | Sabi Marwah | Kelly Block |
| | Donald Neil Plett | Alexandra Mendès |
| | | Robert Oliphant |
| | | Ruby Sahota |
| | | Ramesh Sangha |
| | | Jamie Schmale |

September 2018 Page **25 / 54**

2017-2018 Activities and Expenditures

The Canadian Branch of the Commonwealth Parliamentary Association (CCOM) participated in regional and specialized conferences and seminars as well as bilateral visits over the course of this fiscal year. As part of its goal of promoting democratic principles in the Commonwealth countries, it presented, in Ottawa, in October 2017, its parliamentary seminar, in which 16 parliamentarians from throughout the Commonwealth participated. A CCOM delegation also participated in the 63rd International Commonwealth Conference in November 2017, this year held in Dhaka, Bangladesh. CCOM maintains a strong presence in these meetings, with active participation not only during the Conference but also on the Commonwealth Parliamentary Association Executive Committee (EXCO) and the Commonwealth Women Parliamentarians (CWP). In addition to attending the annual Conference, CCOM conducted bilateral visits to Dar es Salam and Dodoma, Tanzania; Lusaka, Zambia; and Colombo, Sri Lanka, to continue to strengthen the relationship with its counterparts, as well as Commonwealth organizations and institutions based in those countries. These visits provided opportunities to delegates to discuss shared regional and global concerns, explore growing trade and investment partnerships and foster people-to-people ties.

| Activities | Participants | Transportation | Accommodation | Per Diems | Hospitality and Working Meals | Miscellaneous | Registration Fees | Total |
|---|--------------|----------------|---------------|-----------|----------------------------------|---------------|-------------------|--------|
| 2017.04.24 - CPA Executive | | | | | | | | |
| Committee Meeting (EXCO) Darwin, Australia | 1 | 4.675 | | 275 | | | | F 0F0 |
| 2017.05.02 - National Student | 1 | 4,675 | | 375 | | | | 5, 050 |
| Commonwealth Forum Ottawa, | | | | | | | | |
| Ontario, Canada | | | | | 2,067 | | | 2,067 |
| 2017.07.16 - 55 th Canadian Regional | | | | | | | | |
| Conference Winnipeg, Manitoba, | | | | | | | | |
| Canada | 3 | 647 | 2,180 | 589 | | 124 | 1,225 | 4,765 |
| 2017.08.19 - Bilateral Visit to Africa | | | | | | | | |
| Dar es Salaam, Tanzania and Lusaka, | | | | | | | | |
| Zambia | 5 | 44,857 | 12,041 | 4,814 | 596 | 1,244 | | 63,552 |
| 2017.10.10 - 39 th Canadian Regional | | | | | | | | |
| Parliamentary Seminar | | | | | | | | |
| Charlottetown, Prince Edward Island, | | | | | | | | |
| Canada | 1 | 20 | | | | | 300 | 320 |
| 2017.10.16 - 14 th Canadian | | | | | | | | |
| Parliamentary Seminar Ottawa, Ontario, Canada | | 670 | 4 272 | | 0.070 | 1.40 | | 15.000 |
| 2017.11.02 - 63 rd Commonwealth | | 670 | 4,272 | | 9,978 | 146 | | 15,066 |
| Parliamentary Conference Dhaka, | | | | | | | | |
| Bangladesh | 8 | 13,637 | 4,550 | 3,206 | 2,005 | 483 | 1,924 | 25,805 |
| 2017.11.08 - Bilateral visit | | | | • | - | | • | |
| Colombo, Sri Lanka | 8 | 3,153 | 3,550 | 1,118 | | 455 | | 8,276 |
| 2017.11.13 - 66 th Westminster | | | · . | · · | | | | - |
| Seminar on Practice and Procedure | | | | | | | | |
| London, United Kingdom | 2 | 2,528 | 3,632 | 1,332 | | | 1,016 | 8,508 |

September 2018 Page **26 / 54**

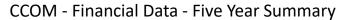
| Activities | Participants | Transportation | Accommodation | Per Diems | Hospitality and Working Meals | Miscellaneous | Registration Fees | Total |
|---|--------------|----------------|---------------|-----------|----------------------------------|---------------|-------------------|---------|
| 2018.02.26 - Commonwealth Parliamentarians' Forum London, United Kingdom | 3 | 4,055 | 4,508 | 1,843 | | | 1,857 | 12,263 |
| 2018.03.04 - Participation in Post- election Seminar Mombasa, Kenya | 1 | 151 | | 221 | | | | 372 |
| 2018.03.21 - CPA Executive Committee Meeting (EXCO) Port Louis, Mauritius | 1 | 61 | | 297 | | | | 358 |
| 2018.03.28 - Commonwealth Day Reception Ottawa, Ontario Canada | | | | | 3,783 | | | 3,783 |
| 2018.03.30 - Bilateral Visit Islamabad, Pakistan¹ | 7 | 45,416 | | | 69 | | | 45,485 |
| Executive Meetings, Annual General Meetings and General Operating Expenses | | 42 | | | 1,638 | 149 | | 1,829 |
| Sub-total | | 119,912 | 34,733 | 13,795 | 20,136 | 2,601 | 6,322 | 197,499 |
| Revenue (membership fees) | | | | | | (3,200) | | (3,200) |
| Total ² | | 119,912 | 34,733 | 13,795 | 20,136 | (599) | 6,322 | 194,299 |

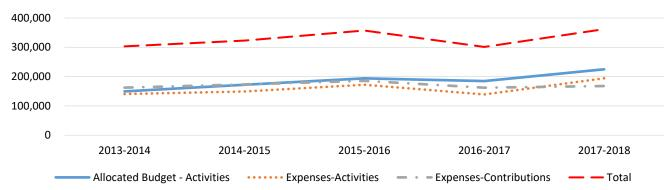
¹Expenditures incurred in 2017-2018 for activities held in 2018-2019 ²Differences in totals are due to rounding

A Five Year Summary

| | No. of No. of | | Allocated | Expenses | | | | | |
|-------------|---------------|------------|-----------------------|------------|---------------|---------|--|--|--|
| Fiscal Year | Members | Activities | Budget- Activities | Activities | Contributions | Total | | | |
| 2013-2014 | 110 | 15 | 149,564 | 140,760 | 162,613 | 303,373 | | | |
| 2014-2015 | 90 | 18 | 172,000 | 149,403 | 173,478 | 322,881 | | | |
| 2015-2016 | 134 | 22 | 194,000 | 172,002 | 185,631 | 357,633 | | | |
| 2016-2017 | 110 | 18 | 185,000 | 139,082 | 162,234 | 301,316 | | | |
| 2017-2018 | 127 | 19 | 225,000 | 194,299 | 167,726 | 362,025 | | | |

September 2018 Page **27 / 54**





September 2018 Page **28 / 54**



Canadian Group of the Inter-Parliamentary Union (UIPU)

Objectives

The Inter-Parliamentary Union (IPU) is the international organization of Parliaments of sovereign States. The IPU works for peace and cooperation among peoples and for the firm establishment of representative institutions. To that end, it: fosters contacts, coordination, and the exchange of experience among Parliaments and parliamentarians of all countries; considers questions of international interest and concern and expresses its views on such issues in order to bring about action by Parliaments and parliamentarians; contributes to the defence and promotion of human rights; and, contributes to better knowledge of the working of representative institutions and to the strengthening and development of their means of action. The activities of the IPU provide important opportunities for exchanges. The objectives of the delegations of the Canadian Group of the Inter-Parliamentary Union (UIPU) are to represent the values, interests and points of view of Canada in this forum.

Members of the Executive Committee (fiscal year 2017-2018)

| | Senate | House of Commons |
|-----------------|--|---|
| President: | | David McGuinty |
| Vice-Chair: | Salma Ataullahjan | |
| Past-President: | | Nathaniel Erskine-Smith |
| Members: | Dennis Dawson Yonah Martin Marilou McPhedran | Candice Bergen Todd Doherty Greg Fergus Irene Mathyssen Deborah Schulte Bev Shipley Sven Spengemann Salma Zahid |

September 2018 Page **29 / 54**

2017-2018 Activities and Expenditures

This fiscal year, a delegation of the Canadian Group of the Inter-Parliamentary Union (UIPU) attended the 136th Assembly of the IPU in Dhaka, Bangladesh in April 2017, as well as the 137th Assembly held in St. Petersburg, Russia in October 2017, and, the 138th Assembly held in Geneva, Switzerland in March 2018. IPU Assemblies are opportunities for Canadian parliamentarians to engage with colleagues from member countries on questions related to democracy, the rule of law, human rights and gender equality. Members of UIPU are active in the IPU's institutional bodies, in particular its Executive Committee. This fiscal year UIPU delegations also attended three specialized meetings: a roundtable on water management in the Middle East, held in Geneva in July 2017; a hearing on the global migration compact at the United Nations in New York in February 2018; and a IPU event held concurrently with the 62nd UN Commission on the Status of Women in New York, which focused on the needs of rural women and girls in March 2018. In November 2017, the Parliament of Canada organized the IPU's Fourth Global Conference of Young Parliamentarians in Ottawa. The conference focused on young parliamentarians as drivers of inclusion.

| Activities | Participants | Transportation | Accommodation | Per Diems | Hospitality and Working Meals | Miscellaneous | Registration Fees | Total |
|--|--------------|----------------|---------------|-----------|----------------------------------|---------------|-------------------|--------|
| 2017.04.01 - 136 th Assembly of the IPU | | | | | | | | |
| and related meetings Dhaka, | | | | | | | | |
| Bangladesh ¹ | 9 | 18,443 | 22,486 | 5,981 | | 493 | | 47,403 |
| 2017.07.06 - Meeting of the Committee | | | | | | | | |
| on Middle East Questions Geneva, | | | | | | | | 7.400 |
| Switzerland | 1 | 5,538 | 1,249 | 703 | | | | 7,490 |
| 2017.09.10 - Meeting of the Steering | | | | | | | | |
| Committee of the 12+ Group Porto, | | 4.040 | 4 406 | 204 | | | | 0.570 |
| Portugal | 1 | 1,843 | 1,436 | 294 | | | | 3,573 |
| 2017.10.14 - 137 th Assembly of the IPU | | | | | | | | |
| and related meetings St. Petersburg, | | | | | | | | |
| Russian Federation | 12 | 49,459 | 26,634 | 10,482 | 281 | 875 | | 87,731 |
| 2017.11.17 – 4 th Global Conference of | | | | | | | | |
| Young Parliamentarians Ottawa, | | | | | | | | |
| Ontario, Canada ² | | | | | | | | |
| 2018.02.03 - Extraordinary Session of the | | | | | | | | |
| International Executive Committee of the | | | | | | | | |
| IPU and Meeting of the High Level | | | | | | | | |
| Advisory Group on Counter-Terrorism | | | | | | | | |
| Geneva, Switzerland | 1 | 4,928 | 816 | 707 | | | | 6,452 |
| 2018.02.22 - Annual Parliamentary | | | | | | | | |
| Hearings, United Nations New York, | | | | | | | | |
| United States of America | 2 | 1,055 | 1,269 | 652 | | | | 2,976 |
| 2018.03.04 - Meeting of the Steering | | | | | | | | |
| Committee of the 12+ Group Lisbon, | | | | | | | | |
| Portugal | 1 | 1,877 | 998 | 530 | | | | 3,404 |

September 2018 Page **30 / 54**

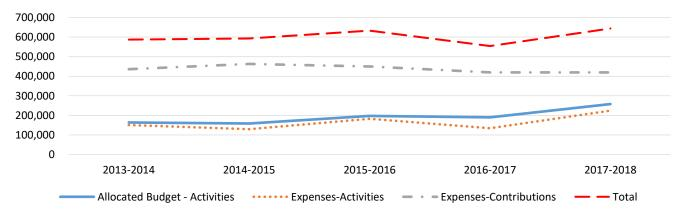
| Activities | Participants | Transportation | Accommodation | Per Diems | Hospitality and Working Meals | Miscellaneous | Registration Fees | Total |
|---|--------------|----------------|---------------|-----------|----------------------------------|---------------|-------------------|---------|
| 2018.03.13 - IPU and UN Women | | | | | | | | |
| Parliamentary Event, Session of the UN | | | | | | | | |
| Commission on the Status of Women, United Nations New York, United States | | | | | | | | |
| of America | 4 | 3,001 | 1,895 | 785 | | 59 | | 5,740 |
| 2018.03.24 - 138th Assembly of the IPU | 7 | 3,001 | 1,000 | 703 | | 33 | | 3,740 |
| and related meetings Geneva, | | | | | | | | |
| Switzerland | 10 | 23,396 | 20,935 | 11,767 | 987 | 176 | | 57,261 |
| Executive Meetings, Annual General | | | | | | | | |
| Meetings and General Operating Expenses | | 250 | | | 3,784 | 603 | | 4,637 |
| Sub-total Sub-total | | 109,790 | 77,718 | 31,901 | 5,052 | 2,206 | 0 | 226,667 |
| Revenue (membership fees) | | | | | | (2,250) | | (2,250) |
| Total ³ | | 109,790 | 77,718 | 31,901 | 5,052 | (44) | 0 | 224,417 |

 $^{^{1}}$ Expenditures incurred in 2016-2017 and 2017-2018 for activities held in 2017-2018

A Five Year Summary

| | No. of | No. of | Allocated | | Expense | S |
|-------------|---------|------------|-----------------------|------------|---------------|---------|
| Fiscal Year | Members | Activities | Budget- Activities | Activities | Contributions | Total |
| 2013-2014 | 75 | 7 | 164,000 | 151,294 | 435,595 | 586,889 |
| 2014-2015 | 62 | 13 | 158,758 | 129,718 | 462,819 | 592,537 |
| 2015-2016 | 101 | 11 | 197,825 | 182,504 | 450,088 | 632,592 |
| 2016-2017 | 79 | 7 | 190,402 | 134,428 | 419,697 | 554,126 |
| 2017-2018 | 90 | 15 | 258,000 | 224,417 | 419,526 | 643,944 |

UIPU - Financial Data - Five Year Summary



September 2018 Page **31 / 54**

²The cost of this conference was incurred under the Conferences budget

³Differences in totals are due to rounding



Canadian NATO Parliamentary Association (CANA)

Objectives

The aim of the Canadian NATO Parliamentary Association (CANA) is to increase knowledge of the concerns of the NATO Parliamentary Assembly among parliamentarians. The Assembly has its headquarters in Brussels but is completely independent of the official NATO structure. It provides a forum for parliamentarians from the NATO member countries to study and discuss matters of common concern during its Spring and Autumn Sessions. The Assembly's work deals with social, cultural, political and economic questions, as well as military matters, all of which are of vital concern to NATO member countries. Parliamentarians participate in meetings and information exchanges mainly in Europe and North America but also in Asia and Africa, as well as in the regular Assembly Sessions.

Members of the Executive Committee (fiscal year 2017-2018)

| | Senate | House of Commons | |
|--------------|--------------------|-------------------------|--|
| Chair: | | Leona Alleslev | |
| Vice-Chairs: | | Chris Bittle | |
| | | Cheryl Gallant | |
| Counsellors: | Raynell Andreychuk | Todd Doherty | |
| | Jane Cordy | Randall Garrison | |
| | Joseph A. Day | Steven Mackinnon | |
| | Vernon White | Robert Morrissey | |
| | | Pierre Paul-Hus | |
| | | Jean Rioux | |
| | | Sherry Romanado | |

September 2018 Page **32 / 54**

2017-2018 Activities and Expenditures

The Canadian NATO Parliamentary Association (CANA) sent a delegation to the Spring Session of the NATO Parliamentary Association (NATO PA) in Tbilisi, Georgia, in May 2017. The session brought together some 300 parliamentarians from NATO member countries, as well as delegates representing associate countries from North Africa, the Middle East and Central Asia, to discuss reports, recommendations and statements on various topics. CANA also took part in the Annual Session of the NATO PA in Bucharest, Romania, in October 2017. More than 800 parliamentarians and observers from NATO member countries, North Africa, the Middle East and Central Asia attended the session. In addition, CANA delegations participated in other NATO forums, including the annual Parliamentary Transatlantic Forum in Washington, D.C., United States of America, in December 2017, the Joint Committee meeting in Brussels, Belgium, in February 2018, and the Standing Committee meeting in Vilnius, Lithuania, in March 2018. Members of CANA actively participate in the activities of the NATO PA by engaging in exchanges with their counterparts and by participating in various debates. Many of them also have official roles in NATO PA's institutional bodies. CANA welcomed a delegation comprised of many NATO member countries in Ottawa, Yellowknife, Northwest Territories and Resolute Bay, Nunavut in September 2017 with the goal of discussing, among others, issues related to the Canadian Arctic.

| Activities | Participants | Transportation | Accommodation | Per Diems | Hospitality and Working Meals | Miscellaneous | Registration Fees | Total |
|---|--------------|----------------|---------------|-----------|----------------------------------|---------------|-------------------|---------|
| 2017.03.31 - Standing Committee Meeting - | | | | | | | | |
| - Berlin, Germany ¹ | | 303 | 3,162 | 851 | | | | 4,316 |
| 2017.04.06 - Joint visit of the Ukraine-NATO | | | | | | | | |
| Interparliamentary Council (UNIC) and the | | | | | | | | |
| Sub-Committee on NATO Partnerships | 2 | 121 | F7C | 211 | | | | 010 |
| (PCNP) Kyiv and Hostomel, Ukraine ² 2017.05.08 - Joint visit of the Sub- | 2 | 131 | 576 | 211 | | | | 918 |
| Committee on Transatlantic Defence and | | | | | | | | |
| Security Cooperation, Sub-Committee on | | | | | | | | |
| Transatlantic Economic Relations, and Sub- | | | | | | | | |
| Committee on Transatlantic Relations | | | | | | | | |
| Svalbard, Norway | 1 | 8,086 | 1,131 | 276 | | | | 9,493 |
| 2017.05.26 - Spring Session Tbilisi, | _ | 0,000 | 1,101 | 2,0 | | | | 3,133 |
| Georgia | 10 | 76,149 | 22,238 | 5,935 | 33 | 162 | | 104,517 |
| 2017.07.03 - 95 th Rose-Roth Seminar | | ,= | | 2,222 | | | | |
| Kyiv, Ukraine | 1 | 6,208 | 614 | 297 | | | | 7,119 |
| 2017.09.11 - Sub-Committee on Future | | | | | | | | |
| Security and Defence Capabilities (DSCFC) | | | | | | | | |
| Seoul, Republic of Korea | 1 | 6,894 | 1,875 | 687 | | | | 9,456 |
| 2017.09.11 - Sub-Committee on | | | | | | | | |
| Transatlantic Economic Relations and | | | | | | | | |
| Science and Technology Committee | | | | | | | | |
| Ottawa, Ontario, Yellowknife, Northwest | | | | | | | | |
| Territories and Resolute Bay, Nunavut, | | | | | | | | |
| Canada | 3 | 3,278 | 1,410 | 386 | 695 | | (4,177) | 1,592 |
| 2017.10.06 - 63 rd Annual Session | | | | | | | | |
| Bucharest, Romania | 13 | 76,013 | 10,370 | 7,001 | 369 | 94 | | 93,847 |

September 2018 Page **33 / 54**

| Activities | Participants | Transportation | Accommodation | Per Diems | Hospitality and Working Meals | Miscellaneous | Registration Fees | Total |
|--|--------------|----------------|---------------|-----------|----------------------------------|---------------|-------------------|---------|
| 2017.12.11 - Parliamentary Transatlantic | | | | | | | | |
| Forum Washington, D.C., United States of America | 7 | 13,072 | 7,462 | 2,612 | | 104 | 1,839 | 25,089 |
| 2018.02.19 - Joint Meeting of the Defence | • | 20,072 | 7,102 | | | | | 23,000 |
| and Security, Economics and Security, and | | | | | | | | |
| Political Committees Brussels, Belgium | 7 | 34,401 | 7,714 | 4,033 | | | | 46,148 |
| 2018.03.05 - Ukraine - NATO | | | | | | | | |
| Interparliamentary Council (UNIC), Sub- | | | | | | | | |
| Committee on Transition and Development | | | | | | | | |
| (ESCTD), Sub-Committee on NATO | 1 | C F10 | 429 | 408 | | | | 7 2 4 7 |
| Partnerships (PCNP) Odessa, Ukraine | 1 | 6,510 | 429 | 408 | | | | 7,347 |
| 2018.03.23 - Standing Committee Meeting Vilnius, Lithuania | 5 | 26,133 | 2,631 | 1,433 | | | | 30,197 |
| Executive Meetings, Annual General | , | 20,133 | 2,031 | 1,433 | | | | 30,137 |
| Meetings and General Operating Expenses | | | | | 2,622 | | 1,104 | 3,726 |
| Sub-total | | 257,178 | 59,612 | 24,130 | 3,719 | 360 | (1,234) | 343,765 |
| Revenue (membership fees) | | | | | | (2,800) | | (2,800) |
| Total ³ | | 257,178 | 59,612 | 24,130 | 3,719 | (2,440) | (1,234) | 340,965 |

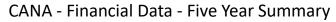
¹Expenditures incurred in 2017-2018 for activities held in 2016-2017

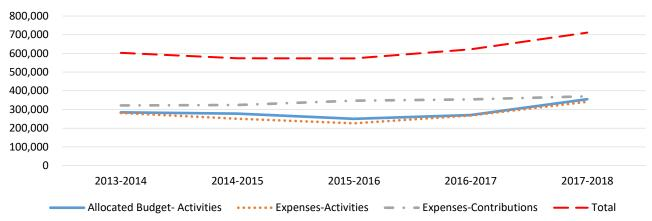
| | No. of | No. of | Allocated | | Expenses | |
|-------------|---------|------------|-----------------------|------------|---------------|---------|
| Fiscal Year | Members | Activities | Budget- Activities | Activities | Contributions | Total |
| 2013-2014 | 88 | 14 | 284,634 | 281,449 | 321,523 | 602,972 |
| 2014-2015 | 65 | 12 | 277,500 | 250,214 | 323,731 | 573,945 |
| 2015-2016 | 105 | 11 | 250,000 | 225,977 | 347,260 | 573,237 |
| 2016-2017 | 99 | 15 | 270,000 | 267,801 | 353,693 | 621,494 |
| 2017-2018 | 112 | 15 | 355,000 | 340,965 | 370,404 | 711,369 |

September 2018 Page **34 / 54**

²Expenditures incurred in 2016-2017 for activities held in 2017-2018

³Differences in totals are due to rounding





September 2018 Page **35 / 54**

Canadian Section of ParlAmericas (CPAM)



Objectives

Recognizing that strengthening democracy, creating prosperity and realizing human potential are the hemisphere's most pressing priorities, the objectives of the Canadian Section of ParlAmericas (CPAM) are: to promote parliamentary participation in the inter-American system and to contribute to interparliamentary dialogue; to maintain contact with parliamentary representatives of member states of the Organization of American States (OAS); and, to seek to meet periodically with all such representatives, for joint public discussions of common problems and objectives.

Members of the Executive Committee (fiscal year 2017-2018)

| | Senate | House of Commons |
|--------------|---|--|
| Chair: | | Robert Nault |
| Vice-Chairs: | Pierrette Ringuette | Randy Boissonnault |
| Counsellors: | Tobias C. Enverga Jr. Mobina S.B. Jaffer Michael L. MacDonald | William Amos Candice Bergen Don Davies Todd Doherty Dan Ruimy Dan Vandal |

September 2018 Page **36 / 54**

During this fiscal year, the Canadian Section of ParlAmericas (CPAM) visited seven countries as part of ParlAmericas' activities and to conduct bilateral visits. CPAM members actively participate in activities of ParlAmericas by engaging in exchanges with their counterparts of the hemisphere and participating in various debates. Many of them also have official roles in ParlAmericas' institutional bodies. In May 2017, a delegation attended the Annual Gathering of the Parliamentary Network for Gender Equality which took place in Buenos Aires, Argentina. In June, a delegation attended the 47th General Assembly of the Organisation of American Sates (OAS) in Cancun, Mexico, to learn more about the issues being debated within the OAS. A delegation also attended the 2nd Gathering of the Parliamentary Network on Climate Change, in Panama City, Panama and in January 2018 the ParlAmericas' Inter-Parliamentary Meeting on "Partnerships to Transform Gender Relations" in Kingston, Jamaica. In November 2017, the 14th Plenary Assembly of ParlAmericas was held in Medellín, Colombia, gathering some 50 parliamentarians and civil society representatives from 21 countries, where a CPAM delegation participated in meetings focusing on the theme "Parliamentary Actions to Promote Responsible Political Discourse". Finally, in March 2018, a delegation of parliamentarians visited Chile, to promote the newly signed Comprehensive and Progressive Agreement for Trans-Pacific Partnership, and Uruguay, to learn more about potential trade opportunities with this member of Mercosur (the "Mercado", or "Southern Common Market", is an economic and commercial group of countries is South America comprising Argentina, Brazil, Paraguay, Uruguay and Venezuela with associate countries like Chile, Bolivia, Colombia, Ecuador and Peru).

| Activities | Participants | Transportation | Accommodation | Per Diems | Hospitality and Working Meals | Miscellaneous | Registration Fees | Total |
|---|--------------|----------------|---------------|-----------|----------------------------------|---------------|----------------------|--------|
| 2017.05.22 - 9 th Annual Gathering of the | | | | | | | | |
| Group of Women Parliamentarians and 43 rd Meeting of the Board of Directors of | | | | | | | | |
| ParlAmericas Buenos Aires, Argentina | 8 | 46,120 | 4,851 | 2,928 | 1,524 | 2,076 | | 57,499 |
| 2017.06.19 - 47 th General Assembly of | | | | | | | | |
| the Organization of American States | | | | | | | | |
| (OAS) Cancun, Mexico | 4 | 6,319 | 6,049 | 414 | | 124 | | 12,906 |
| 2017.08.02 - 2 nd Gathering of the | | | | | | | | |
| Parliamentary Network on Climate | | | | | | | | |
| Change Panama City, Panama | 2 | 2,994 | 703 | 593 | | | | 4,290 |
| 2017.10.16 - Enhancing ties with | | | | | | | | |
| ParlAmericas' Missions Ottawa, | | | | | | | | |
| Ontario, Canada | | 24 | | | 3,120 | | | 3,144 |
| 2017.10.16 - Study Visit of ParlAmericas | | | | | | | | |
| on Legislative Openness Ottawa, | | | | | | | | |
| Ontario, Canada | | 633 | | | 1,357 | 2,399 | | 4,389 |
| 2017.11.15 - 14 th Plenary Assembly and | | | | | | | | |
| 44 th Meeting of the Board of Directors of | | | | | | | | |
| ParlAmericas Medellín, Colombia | 6 | 20,370 | 3,183 | 1,134 | 526 | 400 | | 25,613 |
| 2018.01.24 - ParlAmericas' Inter- | | | | | | | | |
| Parliamentary Meeting: Partnerships to | | | | | | | | |
| Transform Gender Relations Kingston, | | | | | | | | |
| Jamaica | 6 | 9,721 | 5,066 | 1,748 | | | | 16,535 |

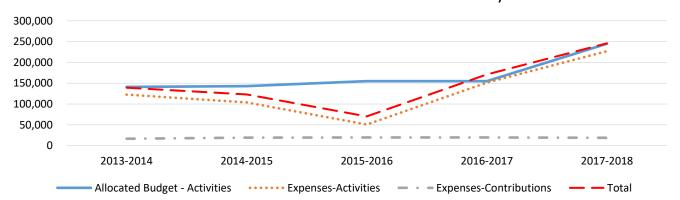
September 2018 Page **37 / 54**

| Activities | Participants | Transportation | Accommodation | Per Diems | Hospitality and Working Meals | Miscellaneous | Registration Fees | Total |
|---|--------------|----------------|---------------|-----------|----------------------------------|---------------|-------------------|---------|
| 2018.03.11 - Bilateral visit Chile and | | | | | | | | |
| Uruguay | 8 | 74,109 | 10,820 | 7,088 | 5,886 | 3,343 | | 101,246 |
| Executive Meetings, Annual General Meetings and General Operating | | | | | | | | |
| Expenses | | 21 | | | 3,586 | 584 | | 4,191 |
| Sub-total | | 160,311 | 30,672 | 13,905 | 15,999 | 8,926 | 0 | 229,813 |
| Revenue (membership fees) | | | | | | (2,806) | | (2,806) |
| Total ¹ | | 160,311 | 30,672 | 13,905 | 15,999 | 5,536 | 0 | 227,007 |

¹Differences in totals are due to rounding

| | No. of | No. of | Allocated | | Expenses | |
|-------------|---------|------------|-----------------------|------------|---------------|---------|
| Fiscal Year | Members | Activities | Budget- Activities | Activities | Contributions | Total |
| 2013-2014 | 91 | 13 | 141,109 | 122,802 | 16,598 | 139,400 |
| 2014-2015 | 81 | 12 | 143,000 | 103,848 | 19,112 | 122,960 |
| 2015-2016 | 117 | 7 | 155,000 | 50,785 | 19,517 | 70,302 |
| 2016-2017 | 98 | 14 | 155,000 | 151,605 | 19,713 | 171,318 |
| 2017-2018 | 112 | 14 | 245,000 | 227,007 | 18,891 | 245,898 |

CPAM - Financial Data - Five Year Summary



September 2018 Page **38 / 54**

14

Canada-China Legislative Association (CACN)

Objectives

The Canada-China Legislative Association (CACN) provides a forum for the discussion of bilateral and multilateral challenges and opportunities facing the two countries. It promotes the exchange of information between Canadian parliamentarians and representatives of the National Peoples' Congress of the Peoples' Republic of China in order to encourage better understanding and closer ties between the two countries. A key component of the Association's activities consists of annual bilateral meetings between Canadian federal parliamentarians and their counterparts from the National People's Congress.

Members of the Executive Committee (fiscal year 2017-2018)

| | Senate | House of Commons |
|--------------|--------------------|------------------|
| Co-Chairs: | Joseph A. Day | Geng Tan |
| Vice-Chairs: | Douglas John Black | Shaun Chen |
| | Victor Oh | Don Davies |
| | | Terry Duguid |
| | | Ron McKinnon |
| | | Mark Warawa |
| | | Alice Wong |

September 2018 Page **39 / 54**

In May 2017, the Co-Chairs' Annual Visit to China took place in Hohhot (Inner Mongolia), Shenyang, Harbin and Beijing. The objectives of the visit were to follow-up on the bilateral meeting that was held the previous year and to discuss the objectives and parameters for the 21st Bilateral Meeting that was held in August 2017 in Beijing and the regions of Shaanxi, Sichuan, Qinghai and Hong Kong. These two bilateral visits provided opportunities to delegates to learn more on Canadian-Chinese business, cultural and political links, and to promote enhanced cooperation. In September 2017, in collaboration with the Canada-Japan Inter-Parliamentary Group (CAJP), CACN participated to the ASEAN Inter-Parliamentary Assembly (AIPA) in Manila, Philippines. In January 2018, with a CAJP delegation, CACN participated in the Asia-Pacific Parliamentary Forum Annual Meeting held in Hanoi, Vietnam. Participation to these multilateral forums reinforce regional cooperation.

| Activities | Participants | Transportation | Accommodation | Per Diems | Hospitality and Working Meals | Miscellaneous | Registration Fees | Total |
|--|--------------|----------------|---------------|-----------|----------------------------------|---------------|-------------------|---------|
| 2017.05.18 - Co-Chairs' Annual Visit to China Hohhot, Shenyang, Harbin and | | | | | | | | |
| Beijing, China | 3 | 13,245 | 3,536 | 1,756 | | 3,287 | | 21,824 |
| 2017.08.16 - 21 st Bilateral Meeting Beijing, Regions of Shaanxi, Sichuan and Qinghai, and Hong Kong, China | 10 | 68,684 | 26,016 | 11,882 | 1,853 | 13,446 | | 121,881 |
| 2017.09.14 - 38 th General Assembly of the ASEAN Inter-Parliamentary Assembly (AIPA) Makati Shangri-La, Manila, | | | | | | | | |
| Philippines ¹ | 0.5 | 2,565 | | | | | | 2,565 |
| 2018.01.17 – 26 th Annual Meeting of the Asia-Pacific Parliamentary Forum (APPF) Hanoi, Vietnam ¹ | 10 | 34,968 | 14,022 | 3,043 | 245 | 257 | | 52,535 |
| 2018.02.14 - Spring Festival Ottawa, Ontario, Canada | | | | | 6,643 | | | 6,643 |
| Executive Meetings, Annual General Meetings and General Operating Expenses | | 441 | | | 3,391 | 16 | | 3,848 |
| Sub-total | | 119,903 | 43,574 | 16,681 | 12,132 | 17,006 | 0 | 209,296 |
| Revenue (membership fees) | | | · | <u> </u> | · · | (2,206) | | (2,206) |
| Total ² | | 119,903 | 43,574 | 16,681 | 12,132 | 14,800 | 0 | 207,090 |

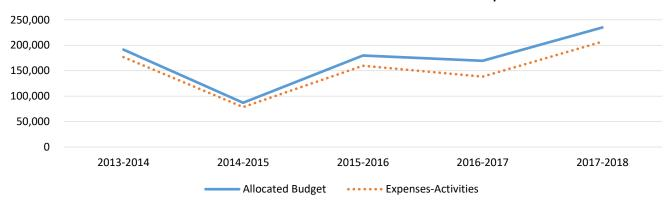
¹Joint activity with CAJP

September 2018 Page **40 / 54**

²Differences in totals are due to rounding

| Fiscal Year | No. of Members | No. of Activities | Allocated Budget | Ехр | enses |
|-------------|----------------|-------------------|------------------|------------|---------------|
| riscai feai | No. of Members | No. Of Activities | Allocated Budget | Activities | Contributions |
| 2013-2014 | 100 | 11 | 191,356 | 176,590 | |
| 2014-2015 | 78 | 15 | 87,000 | 78,444 | |
| 2015-2016 | 80 | 7 | 180,000 | 159,563 | N/A |
| 2016-2017 | 74 | 14 | 169,500 | 138,356 | |
| 2017-2018 | 88 | 9 | 235,000 | 207,090 | |

CACN - Financial Data - Five Year Summary



September 2018 Page **41 / 54**



Canada-France Interparliamentary Association (CAFR)

Objectives

The Canada-France Interparliamentary Association (CAFR) serves as a forum in which Canadian and French parliamentarians can exchange information and ideas. The Association meets once a year for their Annual Meeting, alternating meeting sites between Canada and France. The Association also organizes smaller gatherings on specific issues. An objective of the Association is to put forward to the Governments and Parliaments of the two countries initiatives with the potential to foster a better understanding of internal or bilateral issues, as well to promote bilateral cooperation in political, economic, social, cultural and parliamentary spheres.

Members of the Executive Committee (fiscal year 2017-2018)

| | Senate | House of Commons |
|------------------|------------------|--------------------|
| President: | | Denis Paradis |
| Vice-Presidents: | Claudette Tardif | Michel Picard |
| Members: | Claude Carignan | Ramez Ayoub |
| | René Cormier | François Choquette |
| | Thanh Hai Ngo | Jacques Gourde |
| | | Matt Jeneroux |
| | | Alain Rayes |
| | | Dan Ruimy |

September 2018 Page **42 / 54**

The Canada-France Interparliamentary Association (CAFR) took part in the 45th Annual Meeting in April 2017 in Paris and Marseille, France. The discussions focused on the integration of immigrants and the impact of the Canada-European Union Comprehensive Economic and Trade Agreement (CETA) on the agriculture and agrifood sector. CAFR also attended an Executive Committee meeting of the Canadian and French groups in December 2017 in Paris, France during which delegates discussed youth exchanges between both countries, CETA and action on climate change.

| Activities | Participants | Transportation | Accommodation | Per Diems | Hospitality and Working Meals | Miscellaneous | Registration Fees | Total |
|---|--------------|----------------|---------------|-----------|----------------------------------|---------------|-------------------|---------|
| 2017.04.10 - 45 th Annual Meeting Paris and Marseille, France ¹ | 10 | 10,172 | 16,705 | 5,864 | 791 | 420 | | 33,952 |
| 2017.12.03 - Visit of the Executive Committee Paris, France | 6 | 25,456 | 12,112 | 4,548 | | 344 | | 42,460 |
| Executive Meetings, Annual General Meetings and General Operating Expenses | | 19 | | | 4,535 | 153 | | 4,707 |
| Sub-total | | 35,647 | 28,817 | 10,412 | 5,326 | 917 | 0 | 81,119 |
| Revenue (membership fees) | | | | | | (1,600) | | (1,600) |
| Total ² | | 35,647 | 28,817 | 10,412 | 5,326 | (683) | 0 | 79,519 |

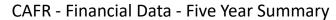
¹Expenditures incurred in 2016-2017 for activities held in 2017-2018

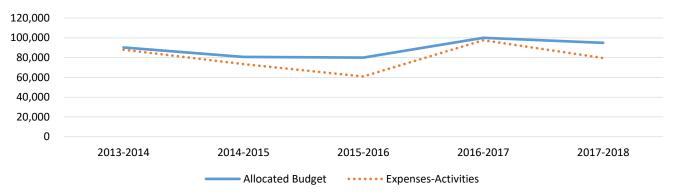
A Five Year Summary

| Fiscal Year | No. of Members | No. of Activities | Allocated Budget | Ехре | enses |
|-------------|----------------|-------------------|------------------|------------|---------------|
| riscal Year | No. of Members | No. of Activities | Allocated Budget | Activities | Contributions |
| 2013-2014 | 71 | 11 | 90,273 | 87,947 | |
| 2014-2015 | 56 | 8 | 80,750 | 73,426 | |
| 2015-2016 | 86 | 6 | 80,000 | 60,916 | N/A |
| 2016-2017 | 55 | 9 | 100,000 | 97,555 | |
| 2017-2018 | 64 | 9 | 95,000 | 79,519 | |

September 2018 Page **43 / 54**

²Differences in totals are due to rounding





September 2018 Page **44 / 54**



Canada-Japan Inter-Parliamentary Group (CAJP)

Objectives

The Canada-Japan Inter-Parliamentary Group (CAJP) promotes exchanges between Japanese and Canadian parliamentarians, proposes initiatives likely to lead to a better mutual understanding of bilateral and multilateral matters and works to develop cooperation between the two countries. A key component of the Inter-Parliamentary Group's activities consists of annual bilateral meetings between Canadian federal parliamentarians and their counterparts from the Diet of Japan.

Members of the Executive Committee (fiscal year 2017-2018)

| | Senate | House of Commons |
|--------------|--------------------|---------------------------------|
| Co-Chairs: | Paul J. Massicotte | Terry Sheehan |
| /ice-Chairs: | Victor Oh | David McGuinty |
| Members: | Yuen Pau Woo | Michael Cooper Sukh Dhaliwal |
| | | Todd Doherty |
| | | Fin Donnelly |
| | | Yasmin Ratansi |

September 2018 Page **45 / 54**

In September 2017, in collaboration with the Canada-China Legislative Association (CACN), the Canada-Japan Inter-Parliamentary Group (CAJP) participated to the ASEAN Inter-Parliamentary Assembly (AIPA) in Manila, Philippines. In January 2018, with a delegation of CACN, the Group's delegation participated in the Asia-Pacific Parliamentary Forum Annual Meeting held in Hanoi, Vietnam. Participation to these multilateral forums reinforces regional cooperation. In March 2018, the Co-Chairs' Annual Visit took place in Tokyo and Osaka. The goal of the visit was to promote exchanges between Japanese and Canadian parliamentarians on various matters of mutual interest and to foster cooperation between the two countries. In addition, in March 2018, CAJP organized in Vancouver, with the Vancouver Board of Trade, an information and discussion forum on trade and commerce between Canada and Japan, with various community representatives in attendance.

| Activities | Participants | Transportation | Accommodation | Per Diems | Hospitality and Working Meals | Miscellaneous | Registration Fees | Total |
|---|--------------|----------------|---------------|-----------|----------------------------------|---------------|-------------------|---------|
| 2017.09.14 - 38 th General Assembly of the ASEAN Inter-Parliamentary Assembly | | | | | | | | |
| (AIPA) Makati Shangri-La, Manila, | | | | | | | | |
| Philippines ¹ | 0.5 | 2,665 | | 231 | | | | 2,896 |
| 2018.01.17 - 26 th Annual Meeting of the | | | | | | | | |
| Asia-Pacific Parliamentary Forum (APPF) | | | | | | | | |
| Hanoi, Vietnam ¹ | 5 | 61,270 | 13,035 | 3,663 | 119 | 823 | | 78,911 |
| 2018.03.14 - Co-Chairs' Annual Visit to | | | | | | | | |
| Japan Tokyo and Osaka, Japan | 2 | 24,242 | 3,831 | 1,958 | 971 | 2,094 | | 33,095 |
| 2018.03.22 - Symposium on Canada-Japan | | | | | | | | |
| Trade and Investment Relations Japan | | | | | | | | |
| Vancouver, British Columbia, Canada | 3 | 6,082 | 1,597 | 561 | 2,021 | 12,500 | | 22,761 |
| Executive Meetings, Annual General | | | | | | | | |
| Meetings and General Operating | | 45 | | | 2.042 | 1 200 | | 4,378 |
| Expenses | | 45 | | | 3,043 | 1,290 | | 4,3/8 |
| Sub-total | | 94,304 | 18,463 | 6,413 | 6,154 | 16,707 | 0 | 142,041 |
| Revenue (membership fees) | | | | | | (1,675) | | (1,675) |
| Total ² | | 94,304 | 18,463 | 6,413 | 6,154 | 15,032 | 0 | 140,366 |

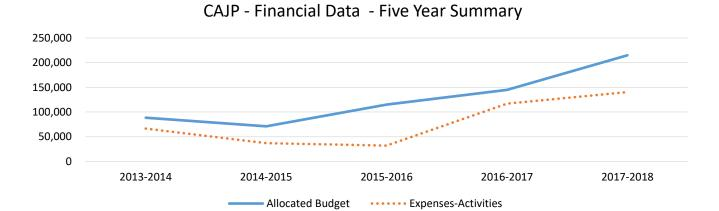
¹Joint activity with CACN

A Five Year Summary

| Fiscal Year | No. of Members | No. of Activities | Allocated Budget | Ехр | enses |
|-------------|----------------|-------------------|------------------|------------|---------------|
| riscal feat | No. of Members | No. of Activities | Allocated Budget | Activities | Contributions |
| 2013-2014 | 79 | 7 | 88,380 | 66,483 | |
| 2014-2015 | 63 | 7 | 71,000 | 36,948 | |
| 2015-2016 | 65 | 5 | 115,000 | 31,919 | N/A |
| 2016-2017 | 61 | 10 | 145,000 | 117,024 | |
| 2017-2018 | 67 | 13 | 215,000 | 140,366 | |

September 2018 Page **46 / 54**

²Differences in totals are due to rounding



September 2018 Page **47 / 54**



Canada-United Kingdom Inter-Parliamentary Association (RUUK)

Objectives

The Canada-United Kingdom Inter-Parliamentary Association (RUUK) aims to broaden the traditional bilateral ties between these two countries through a more modern and dynamic relationship. Its objectives include developing greater understanding of the differences in the operation of the Parliaments of the two countries and increasing cooperation between parliamentarians on matters of mutual concern in international bodies on domestic issues.

Members of the Executive Committee (fiscal year 2017-2018)

| | Senate | House of Commons |
|--------------|--------------------------|------------------|
| Chair: | | Frank Baylis |
| Vice-Chairs: | Terry Mercer | John McKay |
| Members: | Patricia Bovey | Candice Bergen |
| | Donald Neil Plett | Kerry Diotte |
| | | Greg Fergus |
| | | Matt Jeneroux |
| | | Gord Johns |
| | | James Maloney |

September 2018 Page **48 / 54**

The Canada-United Kingdom Inter-Parliamentary Association (RUUK) sent a delegation to London and Belfast, United Kingdom, and Dublin, Ireland, in March 2018 to learn more about the Brexit negotiations and strengthen economic and trade ties between Canada and the United Kingdom.

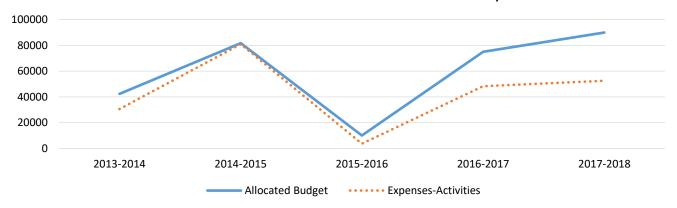
| Activities | Participants | Transportation | Accommodation | Per Diems | Hospitality and Working Meals | Miscellaneous | Registration Fees | Total |
|---|--------------|----------------|---------------|-----------|----------------------------------|---------------|-------------------|---------|
| 2018.03.05 - Bilateral Visit London, Belfast, United Kingdom and Dublin, Ireland | 8 | 25,338 | 15,169 | 6,650 | 4,182 | 476 | | 51,815 |
| Executive Meetings, Annual General Meetings and General Operating Expenses | | 58 | | | 3,485 | 95 | | 3,638 |
| Sub-total | | 25,396 | 15,169 | 6,650 | 7,667 | 571 | 0 | 55,453 |
| Revenue (membership fees) | | | | | | (2,931) | | (2,931) |
| Total ¹ | | 25,396 | 15,169 | 6,650 | 7,667 | (2,360) | 0 | 52,522 |

¹Differences in totals are due to rounding

A Five Year Summary

| Fiscal Year | No. of Members | No. of Activities | Allocated Budget | Expe | nses |
|-------------|----------------|-------------------|------------------|------------|---------------|
| riscal fear | No. of Members | No. of Activities | Allocated Budget | Activities | Contributions |
| 2013-2014 | 92 | 7 | 42,274 | 30,560 | |
| 2014-2015 | 90 | 8 | 81,750 | 80,964 | |
| 2015-2016 | 117 | 3 | 10,000 | 3,634 | N/A |
| 2016-2017 | 108 | 3 | 75,000 | 48,295 | |
| 2017-2018 | 117 | 7 | 90,000 | 52,522 | |

RUUK - Financial Data - Five Year Summary



September 2018 Page **49 / 54**



Canada-United States Inter-Parliamentary Group (CEUS)

Objectives

The aim of the Canada-United States Inter-Parliamentary Group (CEUS) is to find points of convergence in the national policies of both countries, initiate dialogue on points of divergence, encourage exchanges of information, and promote better understanding between Canadian and American parliamentarians on shared issues of concern. The association holds meetings annually during which the delegates seek to identify shared values and find possible solutions to a variety of bilateral and multilateral matters of concern to both countries.

Members of the Executive Committee (fiscal year 2017-2018)

| | Senate | House of Commons |
|--------------|----------------------|-----------------------|
| Co-Chairs: | Michael L. MacDonald | Wayne Easter |
| Vice-Chairs: | Diane Griffin | Gordon Brown |
| | Paul J. Massicotte | Yvonne Jones |
| | David Mark Wells | Steven MacKinnon |
| | Yuen Pau Woo | Brian Masse |
| | | Phil McColeman |
| | | David McGuinty |
| | | Sherry Romanado |
| | | Judy A. Sgro |
| | | Francesco Sorbara |
| | | David Tilson |
| | | Brad Trost |

September 2018 Page **50 / 54**

Every year, the Canada-United States Inter-Parliamentary Group (CEUS) sends a delegation of approximately twelve parliamentarians to Washington, D.C., to hold one-on-one meetings with Senators and Congressional Representatives. This year, in October 2017, the eleven-member delegation met with approximately 60 Senators and members of the Congress to exchange on shared issues of interest, including the negotiation of NAFTA. In the fall of 2017, delegates welcomed several of their Congressional counterparts to Windsor, Ontario, to discuss trade and the Great Lakes. CEUS delegations also attended several U.S. regional and national conferences, to learn more on various matters related to the Canada-United States relation, such as the Western Governors' Association meeting in Whitefish, Montana; the South Eastern U.S. Canadian Province Alliance in Toronto, Ontario; the Pacific North West Economic Region Summit in Portland, Oregon; the National Governors' Annual Meeting in Providence, Rhode Island; and the National Conference of State Legislators' Annual Meeting in Boston, Massachusetts. In addition, CEUS had representatives attending the Southern, Western, Mid-Western and Eastern Council of State Governments' Conferences, each of which featured indepth discussions with experts from government, academia and the private sector on a range of critical topics spanning several policy interests. These meetings were held in Biloxi, Mississippi; Tacoma, Washington; Des Moines, Iowa; and Uncasville, Connecticut, respectively. Additionally, the Inter-Parliamentary Group had representatives in attendance at the Council of State Governments' National Conference in Las Vegas, Nevada, in December 2017, and the National Governors' Winter Meeting held in Washington, D.C., in February 2018. As is the regular practice of CEUS, delegations attended the Canadian/American Border Trade Alliance Conference, in Ottawa, Ontario, in the spring, and in Washington, D.C., in the fall.

| Activities | Participants | Transportation | Accommodation | Per Diems | Hospitality and Working Meals | Miscellaneous | Registration Fees | Total |
|---|--------------|----------------|---------------|-----------|----------------------------------|---------------|-------------------|--------|
| 2017.05.07 - CAN\AM Border Trade | | | | | | | | |
| Alliance Conference Ottawa, Ontario, Canada | | | | | | 5,748 | | 5,748 |
| 2017.06.04 - 10 th Annual Conference | | | | | | • | | · |
| of the Southeastern United States - | | | | | | | | |
| Canadian Provinces Alliance (SEUS- | | | | | | | | |
| CP) Toronto, Ontario, Canada | 5 | 1,836 | 2,311 | 426 | | | 2,062 | 6,635 |
| 2017.06.26 - Western Governors' | | | | | | | | |
| Association Annual Meeting | | | | | | | | |
| Whitefish, Montana, United States of | | | | | | | | |
| America | 7 | 13,134 | 5,541 | 2,481 | | 70 | 8,157 | 29,383 |
| 2017.07.09 - 72 nd Annual Meeting of | | | | | | | | |
| the Council of State Governments - | | | | | | | | |
| Midwestern Legislative Conference | | | | | | | | |
| Des Moines, Iowa, United States of | | | | | | | | |
| America | 4 | 4,180 | 2,735 | 800 | | | 3,649 | 11,364 |

September 2018 Page **51 / 54**

| Activities | Participants | Transportation | Accommodation | Per Diems | Hospitality and Working Meals | Miscellaneous | Registration Fees | Total |
|---|--------------|----------------|---------------|-----------|----------------------------------|---------------|-------------------|--------|
| 2017.07.13 - National Governors Association Annual Summer Meeting Providence, Rhode Island, United States of America | 7 | 8,865 | 8,526 | 2,754 | | 70 | 7,587 | 27,802 |
| 2017.07.23 - Pacific Northwest Economic Region (PNWER) 27 th Annual Summit Portland, Oregon, United States of America | 7 | 8,439 | 8,571 | 2,805 | | 70 | 5,719 | 25,534 |
| 2017.07.29 - 71 st Annual Meeting of the Southern Legislative Conference Biloxi, Mississipi, United States of | | | | | | | | |
| America 2017.08.06 - National Conference of State Legislatures Annual Meeting Boston, Massachusetts, United States | 4 | 5,610 | 6,272 | 1,791 | | | 1,966 | 15,639 |
| of America 2017.08.13 - 57 th Annual Meeting of the Council of State Governments - Eastern Regional Conference Uncasville, Connecticut, United States | 7 | 6,242 | 10,404 | 2,995 | | 77 | 6,453 | 26,171 |
| of America 2017.08.16 - 70 th Annual Meeting of the Council of State Governments - Western Legislative Conference | 3 | 3,895 | 852 | 885 | | | 2,990 | 8,622 |
| Tacoma, Washington, United States of America | 5 | 10,466 | 3,852 | 1,595 | | | 1,995 | 17,908 |
| 2017.08.27 - Conference of New England Governors and Eastern Canadian Premiers Charlottetown, | | | | | | | | |
| Prince Edward Island, Canada 2017.09.14 - US Congressional | 7 | 4,953 | 4,484 | 1,678 | | | | 11,115 |
| Delegation on Trade and the Great Lakes Windsor, Ontario, Canada | 12 | 9,667 | 3,539 | 2,001 | 8,901 | 88 | | 24,196 |
| 2017.10.01 - CAN/AM Border Trade Alliance Conference Washington, D.C., United States of America | 1 | 2,216 | 1,190 | 110 | | | | 3,516 |
| 2017.11.27 - US Congressional Visit Washington, D.C., United States of America | 13 | 20,473 | 7,771 | 4,553 | 535 | 59 | | 33,391 |
| 2017.12.14 - Annual National Conference of the Council of State Governments (CSG) Las Vegas, Nevada, United States of America | 5 | 6,465 | 4,141 | 3,065 | | 59 | 4,117 | 17,847 |
| rievada, officed States of Afficiled | J | 0,403 | 7,141 | 3,003 | | 33 | 7,11/ | 17,047 |

September 2018 Page **52 / 54**

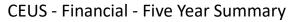
| Activities | Participants | Transportation | Accommodation | Per Diems | Hospitality and Working Meals | Miscellaneous | Registration Fees | Total |
|---|--------------|----------------|---------------|-----------|----------------------------------|---------------|-------------------|----------------|
| 2018.02.23 - National Governors Association Winter Meeting Washington, D.C. United States of America | 7 | 9,164 | 4,916 | 2,638 | | | 7,071 | 23,789 |
| 2018.06.25 - Western Governors' Association Annual Meeting Rapid City, South Dakota, United States of Amercia ¹ | , | 3,104 | 4,910 | 2,036 | | | 6,893 | 6,893 |
| 2018.07.21 – 72 nd Annual Meeting of the Southern Legislative Conference St-Louis, Missouri, United States of America ¹ | | | | | | | 452 | 452 |
| 2018.09.11 - 71 st Annual Meeting of the Council of State Governments - Western Legislative Conference Snowbird, Utah, United States of | | | | | | | | |
| America ¹ Executive Meetings, Annual General Meetings and General Operating Expenses | | 103 | | | 5,955 | 38 | 3,746 | 3,746 6,096 |
| Sub-total | | 115,708 | 75,105 | 30,577 | 15,391 | 6,209 | 62,857 | 305,847 |
| Revenue (membership fees) | | | | | | (4,586) | | (4,586) |
| Total ² | | 115,708 | 75,105 | 30,577 | 15,391 | 1,623 | 62,857 | 301,261 |

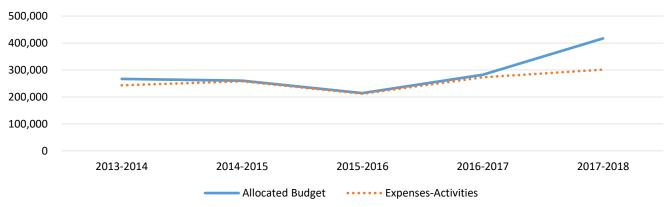
¹Expenditures incurred in 2017-2018 for activities held in 2018-2019

| Fiscal Year | No. of Members | No of Activities | No. of Activities Allocated Budget | | ses |
|-------------|----------------|-------------------|------------------------------------|------------|---------------|
| riscal fear | No. of Members | No. of Activities | Allocated Budget | Activities | Contributions |
| 2013-2014 | 133 | 26 | 266,683 | 242,862 | |
| 2014-2015 | 127 | 24 | 260,000 | 257,640 | |
| 2015-2016 | 188 | 18 | 214,175 | 211,708 | N/A |
| 2016-2017 | 152 | 21 | 282,000 | 272,535 | |
| 2017-2018 | 182 | 24 | 417,000 | 301,261 | |

September 2018 Page **53 / 54**

²Differences in totals are due to rounding





September 2018 Page **54 / 54**